

(An Autonomous Institute)
Approved by AICTE and affiliated to Shivaji University Kolhapur
(Accredited by NAAC with 'A' Grade in First Cycle)



D. Y. PatilEducation Society's

D. Y. Patil Technical Campus, Talsande Faculty of Engineering and Faculty of Management

(An Autonomous Institute)

Approved by AICTE and affiliated to Shivaji University Kolhapur

(Accredited by NAAC with 'A' Grade in First Cycle)

Department of Electrical Engineering

Curriculum Structure and Syllabus of

S.Y B.Tech -Engineering (Course 2025)

Effective from Academic Year 2025-26



(An Autonomous Institute)
Approved by AICTE and affiliated to Shivaji University Kolhapur
(Accredited by NAAC with 'A' Grade in First Cycle)



ABBREVIATIONS IN CURRICULUM STRUCTURE

Sr.No	Abbreviations	Type of Course
1	BSC	Basic Science Course
2	ESE	Engineering Science Course
3	PCC	Programme Core Course
4	PEC	Programme Elective Course
5	MDM	Multidisciplinary Minor
6	OE	Open Elective
7	VSEC	Vocational and Skill Enhancement Course
8	AEC	Ability Enhancement Course
9	HSSM	Humanities Social Science and Management
10	IKS	Indian Knowledge System
11	VEC	Value Education Course
12	FP	Field Project
13	ELC	Experiential Learning Courses
14	CCA	Co-curricular Courses
15	MC	Mandatory Course
16	MSE	Mid Semester Examination
17	CA	Continuous Assessment
18	POE	Practical Oral Examination
19	ESE	END Semester Examination



Faculty of Engineering and Faculty of Management
(An Autonomous Institute)

Approved by AICTE and affiliated to Shivaji University Kolhapur
(Accredited by NAAC with 'A' Grade in First Cycle)



CURRICULUM FRAMEWORK

The Course and Credit Distribution

Sr.No	Type of Course	No.of Courses	Total No. Credit	
1	Basic Science Course (BSC)	4	16	
2	Engineering Science Course (ESE)	3	12	
3	Programme Core Course(PCC)	16	54	
4	Programme Elective Course (PEC)	6	20	
5	Multidisciplinary Minor (MDM)	6	14	
6	Open Elective (OE)	3	8	
7	Vocational and Skill Enhancement Course (VSEC)	5	8	
8	Ability Enhancement Course (AEC)	2	4	
9	Humanities Social Science and Management(HSSM)	2	4	
10	Indian Knowledge System(IKS)	1	2	
11	Value Education Course (VEC)	2	4	
12	Research Methodology	1	4	
13	Field Project (FP)	1	2	
14	Experiential Learning Courses(ELC)	2	16	
15	Co-curricular Courses (CC)	2	4	
16	Mandatory Course (MC)	8	-	
	Total	63	172	





(An Autonomous Institute)
Approved by AICTE and affiliated to Shivaji University Kolhapur
(Accredited by NAAC with 'A' Grade in First Cycle)

CREDIT DISTRIBUTION : SEMESTER WISE										Total	
1 Lecture hour = 1 Credit 2 Lab Hours = 1 Credit 1 Tutorial Hour = 1 Credit										Total	Credits
Sr.	Type of Course		N	No of	Credi	its /Se	emest	er			GR
No	Type of Course	1	2	3	4	5	6	7	8		
1	Basic Science Course (BSC)	8	8							16	14-18
2	Engineering Science Course (ESE)	8	4							12	16-12
3	Programme Core Course(PCC)		2	10	10	12	10	6	4	54	44-56
4	Programme Elective Course (PEC)					4	8	6	2	20	20
5	Multidisciplinary Minor (MDM)			2	2	4	2	2	2	14	14
6	Open Elective (OE)			4	2	2				8	8
7	Vocational and Skill Enhancement Course (VSEC)	2	2		2		2			8	8
8	Ability Enhancement Course (AEC)		2		2					4	4
9	Entrepreneurship Management Courses			2	2					4	4
10	Indian Knowledge System(IKS)	2								2	2
11	Value Education Course (VEC)			2	2					4	4
12	Research Methodology							4		4	4
13	Field Project			2						2	2
14	Project							4		4	4
15	Internship								12	12	12
16	Co-curricular Courses (CC)	2	2							4	4
	Total		20	22	22	22	22	22	20	172	160-176



(An Autonomous Institute)





Scheme of Instructions: Second YearB. Tech.in Electrical Engineering

Programme:-Electrical Engineering Semester-III (w.e.f. A.Y. 2024-25)

Sr.	Course	Course	Course Title	L	т	P	Course								
No.	Category	Code	Course Title	L	1	Г	Credits	ISE	MSE	ESE	INT	OE/POE	TOTAL		
		EE24-211	Analog Electronics	2	1	-		20		30			50		
		EE24-211L	Analog Electronics Lab		I	2			1		25	25	50		
1	PCC	EE24-212	Electrical Measurements & Instrumentation	3	I	1	10	20	30	50			100		
		EE24-212L	Electrical Measurements & Instrumentation Lab		1	2	10		-		25	25	50		
		EE24-213	Power System	3	1	-		20	30	50			100		
2	MDM-01	EE24-214-	List is Attached	2		1	2	20	30				50		
		MDM-1	0 51 4 4												
3	OE-I	EE24-215- OE-I	Open Elective-I	3	1		4	20	30	50	25		125		
4	HSSM	EE24-216	Industrial Management	2			2			50			50		
5	HSSM-VEC	EE24-217	Positive Attitude and Behavior	2		-	2	20			30		50		
6	FP	EE24-218-FP	Field Project			4	2				50		50		
7	MC	EE24-219	Finishing School Training III	3	-	-	Audit	-	-	-	GRADE	-	GRADE		
		Tota	ĺ	20	01	08	22	120	120	230	155	50	675		

Course Scheme Abbreviations:-1.L-Lecture 2.T-Tutorial 3.P-Practical 4.MSE-MidSemesterExamination 5.ISE-InSemesterEvaluation 6. ESE-End Semester Examination 7. INT-Internal Assessment based on Laboratory Work/Practical Work/Tutorial/ Mini Project.

TRACK Sustainable Energy Engineering
Energy and its Resources

Open Elective -I					
Electrical Technology					



(An Autonomous Institute)
Approved by AICTE and affiliated to Shivaji University Kolhapur

(Accredited by NAAC with 'A' Grade in First Cycle)



Scheme of Instructions: Second YearB. Tech.in Electrical Engineering

Programme:-Electrical Engineering

Semester-IV (w.e.f. A.Y. 2024-25)

	Course	Course Course Title L		T	D	Course	EXAM SCHEME						
No.	Category	Code		L			Credits	ISE	MSE	ESE	INT	OE/POE	TOTAL
		EE24-221	Electrical Circuits Analysis	3				20	30	50			100
		EE24-222	DC Machines & Transformer	3				20	30	50			100
1	PCC	EE24-222L	DC Machines & Transformer Lab			2	10				25	25	50
	TCC	EE24-223	Power Electronics	2			10	20		30			50
		EE24-223L	Power Electronics Lab			2					25	25	50
2	MDM-02	EE24-224-	List is Attached	2			2	20			30		50
2	MDM-02	MDM-II		2							30		
3	OEC-II	EE24-225-	Open Elective-II	2			2	20		30			50
3	OEC-II	OEC-II		2						30	-		30
		EE24-226	Software Tools for Engineers			2		-			25		25
4	VSEC	EE24-227	Mini Project			2	2				50		50
5	AEC	EE24-228	Professional Communication Skills	2			2	20			30		50
6	HSSM-EEMC	EE24-229	Economics for Engineers	2			2	20		30			50
7	VEC	EE24-230	Environmental Studies	2			2	20			30		50
8	MC	EE24-231	Finishing School Training IV	3	-	-	Audit	-	-	-	GRADE	_	GRADE
9	CCA	EE24-232-CCA	Value Added Course	-	-	-	Audit	-	-	-	GRADE	_	GRADE
		To	tal	21		08	22	160	60	190	205	50	675
10	HC Optional	EE24-201	Honors Paper- I	3		2	4	20	30	50	25		125

TRACK Sustainable Energy Engineering	
Energy Storage for Renewable System	

Open Elective -II					
Microcontroller &	It's Application				

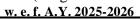


FACULTYOFENGINEERING& FACULTYOFMANAGEMENT,

(An Autonomous Institute)



S. Y. BTech. Curriculum (Programme- Electrical Engineering)





Course Title :-Analog Electronics(PCC)						
Course Code:-EE24-211	Semester:- III					
Teaching Scheme L-T-P :-2-0-0	Credits: 2					
Evaluation Scheme: ISE-20Marks MSE-N.A.	ESE Marks: 30 Marks					

Prior Knowledge of:	Basic	understanding	of	circuit	theory,	including	Ohm's	Law,
	Kirchhoff's Laws and Basic Semiconductor Physics							
•								

Course Description	This course is designed to provide students with a comprehensive					
	understanding electronics circuits that process continuous signals. The					
	course focuses on the analysis, design and practical implementation of					
	analog circuits used in various electronic systems. Topic covered include					
	basic semiconductor devices (Diodes, BJT's), amplifiers, operational					
	amplifiers (op-Amp's), Filters, Oscillators.					

Course	Objectives:
1.	To learn of semiconductor devices such as Diodes, Bipolar Junction Transistors (BJT's) AMP's, including their operating principles, characteristic's and application's in electronic circuits.
2.	To investigate basic amplifier circuits using semiconductor devices, including common- emitter and common source amplifiers, to achieve desired voltage and power gain characteristics.
3.	To appeal the knowledge gained during the course to design and implement complex electronic circuits using various circuit building blocks.

Curriculum Details:

Course Contents	Duration
Unit- I Introduction to Analog Electronics	
Semiconductor physics	
Introduction to P-N junction Diodes	
Operation, characteristics of P-N Junction diodes	
Concept of load line	0= 77
Zener diode and its break down phenomena,	07 Hrs
Application of zener diode as a voltage regulator	
LED, Photo diode, Varactor diode and its characteristics	
Half wave and Full wave Rectifiers, filters	
Unit- II Amplifiers	
Small signal amplifier's	
Single-stage and multistage amplifiers, cascading, need for cascading	0=
 working of single stage BJT amplifier, N stage cascaded amplifiers, 	07 Hrs
 working principle, operating characteristics, bandwidth of multistage amplifiers 	
Power amplifiers: need for power amplifiers, working principle	
 Classification of power amplifiers: class A, class B, class C, and class D, 	
Push-pull amplifier.	



FACULTYOFENGINEERING& FACULTYOFMANAGEMENT,

(An Autonomous Institute)

Department of Electrical Engineering

S. Y. BTech. Curriculum (Programme- Electrical Engineering)



w. e. f. A.Y. 2025-2026

Unit-III Feedback Amplifier & Oscillators	
 General theory of feedback, importance of negative feedback, types of negative 	
feedback amplifiers	07 Hrs
Barkhausen criteria	
Oscillators: Hartley oscillator, collpits oscillator, RC phase shift oscillator, Tuned	
oscillator, Crystal oscillator, wein bridge oscillator, clap oscillator	
Unit-IV Operational Amplifiers(OP-AMP) & Multivibrator	
• Inverting, non-inverting and differential amplifier, voltage gain derivation	
(Numerical expected) cascaded op-amp circuits	
• Applications of op-amps: Summing, scaling and average amplifier,	07 Hrs
Instrumentation amplifier, Integrator, Differentiator. Log and antilog amplifiers,	
Schmitt Trigger. D-A convertor,	
 Introduction of timer, IC 555 Timer functional diagram, IC 555 as Monostable 	
multi-vibrator & Astable multi-vibrator	
• Introduction to PLL IC 565	

Course Outcomes (COs): After successful completion of the course, students will be able to:

CO	Statement
211.1	Apply the fundamental principles of semiconductor physics to analyze the working and characteristics of P-N junction and special diodes such as Zener, LED, Photodiode, and Varactor diodes.
211.2	Analyze the performance of half-wave and full-wave rectifiers with and without filters, and assess their effectiveness in converting AC to DC.
211.3	Relate various types of feedback amplifiers and oscillator circuits (e.g., Hartley, Colpitts, RC Phase Shift, Wein Bridge, etc.) to generate sinusoidal signals at specified frequencies.
211.4	Evaluate operational amplifier configurations and their applications in analog signal processing and timer ICs (IC 555) to implement Multivibrator circuits and understand their role in timing and waveform generation applications.

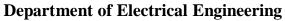
Course Articulation Matrix: Mapping of Course Outcomes (COs) with Program Outcomes (POs)

CO \ PO/PSO	BT Level	1	2	3	4	5	6	7	8	9	10	11	PSO 1	PSO 2
CO1	3	3	2	-	-	-	-	-	2	-	1	-	3	2
CO2	4	3	3	2	-	-	-	-	2	-	-	-	2	2
CO3	4	3	3	3	2	-	-	-	2	-	-	-	3	3
CO4	5	3	2	3	2	2	-	-	2	-	-	-	3	3



FACULTYOFENGINEERING& FACULTYOFMANAGEMENT,

(An Autonomous Institute)



S. Y. BTech. Curriculum (Programme- Electrical Engineering) w. e. f. A.Y. 2025-2026



Suggested Learning Resources:

Text Books:

Sr. No	Title	Edition	Author(s)	Publisher	Year
1	Analog Electronics	2 nd	J.B.Gupta	S.K. Kataria & Sons	2012
2	Electronic Devices And Circuits Theory	6th	Robert L. Boylestad, Louis Nashelsky	Pearson Prentice Hall, 2006	2012
3	Electronic Principles	9th	Albert P. Malvino , David J. Bates , Patrick E. Hoppe	McGraw Hill	2021

Reference Books:

Sr. No	Title	Edition	Author(s)	Publisher	Year
1	Fundamentals of Microelectronics	2 nd	Behzed Razavi	Willey Precise	2013
2	Microelectronic Circuit	6th	Adel Sedra , Kenneth C. Smith	Oxford Univ Pr	2009

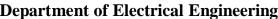
Useful Link /Web Resources:


- 1. DELNET- http://www.delnet.in
- 2. NDL-http://ndl.iitkgp.ac.in
- 3. N-LIST- http://www.nlist.inflib.ac.in



D.Y.PATIL TECHNICALCAMPUSFACULTYOFENGINEERING& FACULTYOFMANAGEMENT,

(An Autonomous Institute)







Course Title :-Analog Electronics Lab(PCC)	
Course Code:-EE24-211L	Semester:- III
Teaching Scheme L-T-P:-0-0-2	Credits: 1
Evaluation Scheme: INT-25 Marks	OE/POE Marks: 25 Marks

Prior Knowledge of:	Basic understanding of circuit theory, including Ohm's Law, Kirchhoff's Laws and Basic Semiconductor devices, OP-AMP
Course Description	This course is aims to help the students understand practical use and implementation of the theoretical concepts of semiconductor devices and circuits. The students are exposed to different analog electronic components and circuits, their practical feasibility, capability and limitations regarding their best utilization in specific situation. The course emphasizes circuit design and analysis skills that require the student to create and analyze that meet customer/ user specifications as industry professional or entrepreneur.

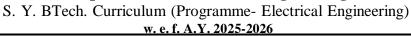
Course C	Course Objectives:				
211.1	Introduce the fundamentals of semiconductor physics to explain the behavior of electronic components.				
211.2	Enable understanding of various diodes (P-N junction, Zener, LED, photodiode, varactor), their characteristics, and practical applications including rectification and voltage regulation.				
211.3	Familiarize students with amplifier circuits, including small signal and power amplifiers, and provide insight into multi-stage and cascaded amplifier design.				
211.4	Explain the concepts of feedback and oscillation , and guide students in analyzing and designing feedback amplifiers and various oscillator circuits.				
211.5	Introduce the use of timer circuits (IC 555) and PLL (IC 565) for waveform generation and control applications.				



FACULTYOFENGINEERING& FACULTYOFMANAGEMENT,

(An Autonomous Institute)







Curriculum Details:

List of Experiments	Duration
Experiment 1: To Perform various semiconductor Devices.	02 Hrs
Experiment 2: To Perform Zener diode as shunt voltage regulator.	02 Hrs
Experiment 3: To Perform Half wave and Full wave rectifier with and without filter.	02 Hrs
Experiment 4: To Perform BJT Power Amplifier.	02 Hrs
Experiment 5: To plot input & output characteristics of BJT.	02 Hrs
Experiment 6: To Perform RC phase shift oscillator for desired frequency	02 Hrs
Experiment 7: To Perform Inverting Amplifier using IC 741	02 Hrs
Experiment 8: To Perform Non-Inverting Amplifier using IC 741	02 Hrs
Experiment 9: To Perform Adder, subratractor and average using IC 741	02 Hrs
Experiment 10: To Perform Schmitt Trigger using IC 741	02 Hrs
Experiment 11: To Perform Differentiator and Integrator using IC 741	02 Hrs
Experiment 12: To Perform Astable and Monostable Multivibrator using IC 555	02 Hrs
Experiment 13: To Perform IC 741 as Log & Antilog Amplifiers	02 Hrs
Experiment 14: To plot frequency response of single stage RC coupled CE amplifier & determine its bandwidth.(MATLAB Software Based)	02 Hrs
Experiment 15: To observe the negative feedback (Emitter Bypass Capacitor) on the frequency response of an amplifier.(MATLAB Software Based)	02 Hrs

Course Outcomes (COs): After successful completion of the course, students will be able to:

CO	Statement
211.1	Analyze the characteristics and behavior of semiconductor devices
211.2	Evaluate the performance of rectifier circuits (half-wave and full-wave) with and without filters for AC to DC conversion.
211.3	Design & Develop amplifier and oscillator circuits including BJT power amplifiers and RC phase shift oscillators for signal amplification and generation.
211.4	Differentiate analog timing circuits using IC 555 and operational amplifiers.

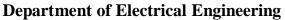
Course Articulation Matrix: Mapping of Course Outcomes (COs) with Program Outcomes (POs)

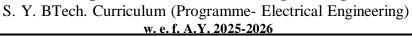
CO \ PO/PSO	BT Level	1	2	3	4	5	6	7	8	9	10	11	PSO 1	PSO 2
CO1	4	2	2	1	0	1	-	-	-	-	-	-	2	2
CO2	5	2	2	2	1	2	-	-	-	-	-	-	2	2
CO3	6	2	2	2	2	2	-	-	1	-	-	-	3	3
CO4	5	2	2	3	2	2	-	-	1	-	-	-	3	3



FACULTYOFENGINEERING& FACULTYOFMANAGEMENT,

(An Autonomous Institute)







Suggested Learning Resources:

Text Books:

Sr. No	Title	Edition	Author(s)	Publisher	Year
1	Analog Electronics	2 nd	J.B.Gupta	S.K. Kataria & Sons	2012
2	Electronic Devices And Circuits Theory	6th	Robert L. Boylestad, Louis Nashelsky	Pearson Prentice Hall, 2006	2012
3	Electronic Principles		Albert P. Malvino , David J. Bates , Patrick E. Hoppe	McGraw Hill	2021

Reference Books:

Sr. No	Title	Edition	Author(s)	Publisher	Year
1	Fundamentals of Microelectronics	2 nd	Behzed Razavi	Willey Precise	2013
2	Microelectronic Circuit	6th	Adel Sedra , Kenneth C. Smith	Oxford Univ Pr	2009

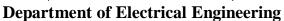
Useful Link /Web Resources:

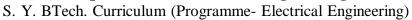
- 4. DELNET- http://www.delnet.in
- 5. NDL-http://ndl.iitkgp.ac.in
- 6. N-LIST- http://www.nlist.inflib.ac.in

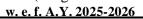


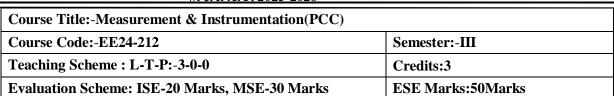
FACULTYOFENGINEERING& FACULTYOFMANAGEMENT,

(An Autonomous Institute)









Prior Knowledge of:	Knowledge of basic electrical laws, basic electrical parameters and power
	system.

Course Description	This course deals with the working of instruments used for measurement
	of various electrical quantities. It introduces various measurement
	techniques available for measurement of power, energy and deals with
	various types of signal generators, oscilloscopes, computer controlled
	measurement and test systems, instrumentation of non-electrical quantities
	and characteristics of measuring devices. Also, it deals with different
	industrial process controllers and signal condition devices used in
	industries.

Course Obje	ctives:
1	To demonstrate a comprehensive understanding of various measurement systems, their fundamental principles, and their practical applications.
2	Apply knowledge of instrumentation techniques and the measurement system behavior to solve real-world measurement and control problems.
3	Select appropriate instruments and interpret measurement results effectively.

Curriculum Details:

Course Contents	Duration
 Unit-I Basic Concept of Measuring Instruments Characteristics of measuring instruments, International Standards, Primary Standards, secondary Standards, Working Standards, Types of Errors Analog Indicating instruments Moving Coil, Moving Iron and Rectifier type Instruments, Multi range ammeter and voltmeter, Synchroscope. Problems based on shunt & multiplier. 	07Hrs
 Unit-II Measurement of Electrical parameters and Electronic instrument Dynamometer wattmeter, power factor measurement Power measurement in single phase circuit, active and reactive power measurement in three phase circuit using wattmeter. Construction and working principle of single phase and three phase energy meter, Error and their compensation, Power Analyzer Digital voltmeter, frequency meter, digital LCR meter, tachometer, Digital multimeter, Q-meter. CRO, signal generator and DSO 	8 Hrs



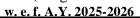


FACULTYOFENGINEERING& FACULTYOFMANAGEMENT,

(An Autonomous Institute)

Department of Electrical Engineering

S. Y. BTech. Curriculum (Programme- Electrical Engineering)





Unit-III Measurement of Resistance, Inductance and Capacitance	
Bridge circuit: advantages, Types of Bridges, Wheatstone bridge, Kelvin double	
bridge,	08Hrs
 AC bridges for measurement of inductance and capacitance. 	USHIS
 Megger, insulation resistance, earth resistance. 	
Problems based on Maxwell Inductance Bridge.	
Unit-IV Instrument Transformers	
 Construction and working principle of Current Transformer (CT) and Potential 	
Transformer (PT), phasor diagram, transformation ratio and phase angle error,	06 11
 classes of C.T and P.T., application of C.T. and P.T 	06 Hrs
capacitive potential transformer	
Potentiometers.	
Unit-V Instrumentation Systems and Transducer	
• Specifications of instruments, their static and dynamic characteristics of measuring	
devices.	
 Transducers: Definition, various types of transducers, selection factors and 	
applications of transducers,	08Hrs
Resistance type: potentiometer, strain gauge;	001115
• inductive type: LVDT, RVDT;	
Capacitive type: piezo-electric transducers, speed resolver, encoders, Hall Effect	
transducers, types and applications.	
Unit-VI Measurement of Non-Electrical Quantities	00.44
 Pressure sensing elements: bourdon tube, diaphragm, bellows, McLeod gauge. 	08 Hrs
• Flow sensing type: head meters (orifice, venture), area meters, Rota meters,	
electromagnetic flow meter, coriolis flow meter, ultrasonic flow meter	
 Temperature sensing type: thermistors, thermocouple; 	
Measurement circuit: Deflection Bridge, instrumentation amplifier.	

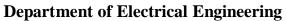
Course Outcomes (Cos): After successful completion of the course, students will be able to:

Course (Outcome:
1.	Understand the fundamental concepts, standards, and types of errors associated with electrical measuring instruments
2	Apply knowledge of measurement techniques to determine electrical parameters using analog and digital instruments.
3	Analyze and evaluate the use of bridge circuits and insulation testing methods in measuring resistance, inductance, and capacitance.
4	Examine the construction, operation, and performance parameters of instrument transformers and potentiometers
5	Design and assess instrumentation systems using transducers and sensors for electrical and non-electrical quantity measurement.



FACULTYOFENGINEERING& FACULTYOFMANAGEMENT,

(An Autonomous Institute)





S. Y. BTech. Curriculum (Programme- Electrical Engineering) w. e. f. A.Y. 2025-2026

Course Articulation Matrix: Mapping of Course Outcomes (Cos) with Program Outcomes (Pos)

CO \ PO/PSO	BT Level	1	2	3	4	5	6	7	8	9	10	11	PSO1	PSO2
CO1	2	3	2	-	1	2	1	1	-	-	-	2	3	1
CO2	3	3	3	1	2	3	1	1	-	1	1	2	3	2
CO3	4	3	3	1	3	3	1	1	-	1	1	2	3	2
CO4	3	3	2	1	2	3	1	1	-	1	1	2	3	2
CO5	6	3	3	3	2	3	2	1	1	2	2	3	3	3

Suggested Learning Resources:

Text Books:

Sr.No	Title	Edition	Author(s)	Publisher	Year
1	A course in Electrical and Electronic Measurements and Instrumentation	2 nd	A.K. Sawhney	Dhanpat Rai and Sons	1995
2	Electronic Instrumentation	3 rd	H. S. Kalsi	McGraw Hill Education	2013
3	A Course in Electronic and Electrical measurements and Instrumentation	11 th	J. B. Gupta, S. K. Kataria	McGraw Hill	2020
4	Electrical & Electronic Measurement & Instrumentation	2 nd	R.K.Rajput	S.Chand 2015	2019

Reference Books:

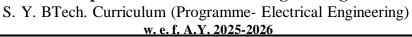
Sr.No	Title	Edition	Author(s)	Publisher	Year	
	Electronic	1 st	Dr. Rajendra Prasad	Khanna Publisher	2009	
1	measurement					
	and					
	instrumentation					
2	Modern Electronic		Helfrick and	Pearson	2007	
2	Instrumentation and	-	Cooper			
	Measurement Techniques					
3	Instrumentation and	$3^{\rm rd}$	Robert B. Northop	CRC press	2005	
3	measurement.					



D.Y.PATIL TECHNICALCAMPUSFACULTYOFENGINEERING& FACULTYOFMANAGEMENT,

(An Autonomous Institute)







Course Title:-Measurement & Instrumentation Lab(PCC)					
Course Code:-EE24-212 L	Semester:-III				
Teaching Scheme L-T-P:-0-0-2	Credits:1				
Evaluation Scheme: INT-25 Marks	OE/POE Marks:25marks				

Prior Knowledge of:	Understanding of Basic Electrical Engineering and fundamental of power system

Course Description	This course deals with the working of instruments used for measurement of various electrical quantities. It introduces various measurement techniques available for measurement of power, energy and deals with various types of signal generators, oscilloscopes, computer controlled measurement and test systems, instrumentation of non-electrical quantities and characteristics
	of measuring devices.

(Course Objectives:					
	1.	To Follow standard measurements and measuring instruments.				
	2. To recognize the instruments for each measurement and their connections.					

Curriculum Details:

Sr.No	Name of Experiment	Period
1	Familiarization with measuring instruments.	2 Hr
2	Analyzing and Evaluating Active Power in Three-Phase Circuits Using the Two-	2 Hr
	Wattmeter Method	
3	Analyzing and Evaluating three phase power measurement using single wattmeter method.	2 Hr
4	Computing Reactive Power in Three-Phase Circuits	2 Hr
5	Testing and Validating the Calibration of a Single-Phase Energy Meter	2 Hr
6	To determine medium resistance using Wheatstone Bridge.	2 Hr
7	To determine inductance using Maxwell Inductance Bridges.	2 Hr
8	To determine capacitance using Schering Bridge.	2 Hr
9	Measurement of displacement using linear variable differential transducer.	2 Hr
10	Measurement of strain by using strain gauge.	2 Hr
11	Electrical Parameters measurement using digital multi meters & LCR meter.	2 Hr
12	Measurement of low resistance by Kelvin's Double Bridge(Virtual Lab)	2 Hr
13	To measure the value of unknown inductance with the help of Anderson's Bridge	2 Hr
	(Virtual Lab)	
14	To measure High Resistance using the Loss of Charge Method (Virtual Lab)	2 Hr
15	Measurement of insulation resistance.	2 Hr

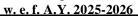


FACULTYOFENGINEERING& FACULTYOFMANAGEMENT,

(An Autonomous Institute)



S. Y. BTech. Curriculum (Programme- Electrical Engineering)





Course Outcomes (COs): After successful completion of the course, students will be able to:

CO	Statement
1.	Apply fundamental bridge methods such as Wheatstone, Maxwell, Schering, and Anderson's Bridges to measure resistance, inductance, and capacitance accurately. (<i>BT-3: Apply</i>)
2.	Analyze electrical power parameters, including active and reactive power, in single-phase and three-phase systems using wattmeter's and energy meters. (<i>BT-4: Analyze</i>)
3.	Demonstrate the use of transducers like LVDT and strain gauges for measuring displacement and strain in mechanical structures. (<i>BT-3: Apply</i>)
4	Evaluate unknown electrical quantities using modern digital instruments such as digital multimeters, LCR meters, and virtual lab tools. (<i>BT-5: Evaluate</i>)
5	Assess insulation and high resistance properties of materials using specialized techniques like the Loss of Charge method and insulation testers. (<i>BT-5: Evaluate</i>)

Course Articulation Matrix: Mapping of Course Outcomes (COs) with Program Outcomes (POs)

CO \ PO/PSO	BT Level	1	2	3	4	5	6	7	8	9	10	11	PSO 1	PSO 2
CO1	3	3	2	-	2	3	-	-	-	-	-	1	3	2
CO2	4	3	3	-	2	3	-	-	ı	-	1	1	3	2
CO3	3	2	2	-	2	3	-	-	2	2	1	1	3	2
CO4	5	3	2	-	3	3	-	-	ı	-	1	2	3	2
CO5	5	3	2	-	2	3	1	-	-	-	-	2	3	2

Suggested Learning Resources:

Text Books:

Sr.No	Title	Edition	Author(s)	Publisher	Year
1	Electrical & Electronic Measurement & Instrumentation	1 st	R.K.Rajput	S.Chand	2015
2	A course in Electrical and Electronic Measurements and Instrumentation	-	A.K. Sawhney	Dhanpat Rai and Sons	1995

Reference Books:

Sr.No	Title	Edition	Author(s)	Publisher	Year
	Electronic	3rd	H. S. Kalsi	McGraw Hill	
1	instrumentation			Education	2013
2	Electrical Measurements	-	U.A.Bakshi, A.V.Bakshi,	Technical	
			K.A.Bakshi	Publication	
3	Instrumentation and	3rd	Robert B. Northop	CRC press	2005
3	measurement.				
	Electronic	1st	Dr. Rajendra Prasad	Khanna Publisher	2009
4	measurement and				
	instrumentation				
5	Modern Electronic	-	Helfrick and Cooper	Pearson	2007
3	Instrumentation and				
	Measurement				
	Techniques				




D.Y.PATIL TECHNICALCAMPUSFACULTYOFENGINEERING& FACULTYOFMANAGEMENT,

(An Autonomous Institute)









Course Title :-Power System(PCC)	
Course Code:- EE24-213	Semester:- III
Teaching Scheme L-T-P :-3 - 0 - 0	Credits :3
Evaluation Scheme: ISE-20 Marks MSE-30Marks	ESE Marks: 30 Marks

Prior Knowle	dge of:	Basic understanding of basic electrical laws and A.C D.C. circuit parameters					
Course	This cour	rse covers the different types of conventional and nonconventional					
Description	energy so	urces, deal with various types of tariff with special references to their					
	advantage	es and disadvantages and various methods of power factor					
	improven	nent. Moreover, this course covers power transmission over long					
	distances	is carried out by using overhead lines, various aspects of mechanical					
	design of	overhead lines and the construction of underground system through					
	use of dif	ferent types of cables, grading of underground cables and distribution					
	system.						

Course	Objectives:
1.	To reliably and efficiently produce electricity to meet the energy demands of consumers and introduce the general structure of the network for transferring power from generating stations to the consumers.
2.	Enhance the power factor to reduce electricity costs, improve system efficiency, enhance voltage stability, and increase the capacity of the electrical system.
3.	Develop the overhead and underground transmission systems is to efficiently and reliably transport electrical power from generating stations to substations and consumers, minimizing losses and maintaining power quality.

Curriculum Details:

Course Contents	Duration
 Unit- I Power Generation Single Line Diagram (SLD) Generating Stations Operation and working of conventional energy sources Operation and working of nonconventional energy sources Comparison of the various Power Plants 	07 hrs
 Unit-II Supply System A.C. and D.C. Transmission Advantage and Limitation of high transmission AC voltage Comparison of conducting material in transmission line Elements of Transmission line Economics of Power Transmission Economics choice of Conductor size Economics choice of Transmission voltage Requirements of satisfactory Electric supply 	07 hrs



FACULTYOFENGINEERING& FACULTYOFMANAGEMENT,

(AnAutonomous Institute)

Department of Second Year Engineering

S.Y. B. Tech. Curriculum (Programme- Electrical Engineering) w. e. f. A.Y. 2025-2026

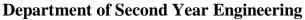


Course Cont	ents Duration
Unit-III Tariff and Power factor Improvement	
Characteristics of a Tariff	
Types of Tariff	0=1
Power factor	07hrs
 Causes of low power factor 	
 Power factor improvement equipment 	
Most economical power factor	
Unit-IV Overhead Transmission line	
 Main component of Transmission line 	
 Types of Conductors, Insulators and Line s 	upports
String efficiency	
Methods improving String efficiency	
• Corona effect	07 hrs
Factor affecting corona	
Advantages and disadvantages of corona Matheda a haring agreement of a state of the sta	
Methods of reducing corona effect. See in supplied line and see colorlations.	
Sag in overhead line and sag calculationsSkin Effect of conductor	
Unit-V Underground Cables	
Construction of Cables	
Insulating Materials for Cables	
• classification of Cables	
• Cables for 3-Phase Service	07 hrs
 Laying of Underground Cables 	
Insulation Resistance of Single Core Ca	ble
Capacitance of Single Core Cable	
 Dielectric Stress in a Single Core Cable 	
 Grading of Cables 	
 Types of cable faults 	
Unit-VI Distribution System	
AC distribution	
Connection schemes- radial, ring main, integrated in the connection schemes and integrated in the connection schemes.	erconnected system.
DC distribution: Types of distributors	
DC distributor fed at one end	07 hrs
DC distributor fed at both end	
Ring distributor	
Three wire DC system	
 Comparison of 3 wire and 2 wire dc dis 	tribution
- Comparison of 5 wire and 2 wire de dis	HIUMHOH



FACULTYOFENGINEERING& FACULTYOFMANAGEMENT,

(AnAutonomous Institute)





S.Y. B. Tech. Curriculum (Programme- Electrical Engineering) w. e. f. A.Y. 2025-2026

Course Outcomes (COs): After successful completion of the course, students will be able to:

CO	Statement
213.1	Explain the working principles of conventional and non-conventional energy sources
213.2	Analyze the most economical power factor for minimizing energy losses and improving efficiency
213.3	Evaluate the effect of different parameters on sag and fault types in underground cables

Course Articulation Matrix: Mapping of Course Outcomes (COs) with Program Outcomes (POs)

POs	BTL	1	2	3	4	5	6	7	8	9	10	11	PSO1	PSO2
CO1	2	3	2	2	1	2	3	1	1	1	1	2	1	2
CO2	4	3	3	2	2	3	2	1	1	1	2	2	1	2
CO3	5	3	3	2	3	3	2	1	1	1	2	2	2	1

Suggested Learning Resources:

Text Books:

Sr. No	Title	Edition	Author(s)	Publisher	Year
1	Principles of Power System	4th	V.K.Mehta Rohit Mehta	S.Chand & Company	2008
2	Modern Power System Analysis	5th	I.J. Nagrath& D.P.Kothari	Tata McGraw-Hill	2022
3	Power System Analysis		W.D. Stevenson & J.J. Grainger	McGraw-Hill	1994

Reference Books:

Sr. No	Title	Edition	Author(s)	Publisher	Year
1	Electrical Power System	5th	Ashpaq Husain	English Publication	2011
2	Electrical Power System	6th	C. L. Wadhawa	John Wiley & Sons	2010
3	Power System Analysis	3rd	Hadi Saadat	Tata McGraw-Hill	2011

Useful Link:

- https://onlinecourses.nptel.ac.in/noc22_ee17/preview
- https://archive.nptel.ac.in/courses/108/105/108105104/
- https://mrcet.com/downloads/digital_notes/EEE/31082020/Power



FACULTYOFENGINEERING& FACULTYOFMANAGEMENT,

(AnAutonomous Institute)



S.Y. B. Tech. Curriculum (Programme- Electrical Engineering) w. e. f. A.Y. 2025-2026



Course Title :- Energy and Resourses(MDM-01)	
Course Code:- MDM24-214-MDM1	Semester:- III
Teaching Scheme L-T-P:-2-0-0	Credits: 2
Evaluation Scheme:-ISE-20 Marks, MSE-30 Marks	ESE Marks: N.A.

Prior Knowledge of:	Basic knowledge of electrical engineering, energy conversion, and					
	environmental impact. Familiarity with renewable energy, energy					
	storage, and smart grid concepts.					

Course Descriptions

This course focuses on the principles and technologies of sustainable energy generation and utilization. It explores various renewable energy sources, energy efficiency strategies, and smart grid integration. Environmental impact, economic feasibility, and advancements in sustainable energy solutions are also covered.

Course Objectives:

1.	To explore the principles of sustainable energy generation and its environmental impact.
2.	To examine the design, operation, and performance of various renewable energy systems.
3.	To assess the role of energy storage and smart grid integration in sustainable energy systems.

Curriculum Details:

	Course Contents	Duration
Unit-I:	Introduction to Sustainable Energy	
•	Concept of Sustainability,	
•	Need for Renewable Energy,	
•	Global Energy Scenario,	0 <
•	Environmental Impact of Conventional Energy Sources,	06 Hrs
•	Overview of Renewable Energy Sources,	
•	Energy Conservation and Management,	
•	Government Policies and Incentives	
Unit-I	I : Solar and Wind Energy Systems	
•	Solar Radiation and Measurement,	06 Hrs
•	Photovoltaic (PV) Systems,	UU IIIS
•	Solar Thermal Energy, Design and Performance of PV Systems,	
•	Wind Energy Fundamentals,	
•	Types of Wind Turbines, Wind Energy Conversion Systems (WECS), Site	
	Selection for Wind Farms,	
•	Hybrid Solar-Wind Systems	



FACULTYOFENGINEERING& FACULTYOFMANAGEMENT,

(AnAutonomous Institute)

Department of Second Year Engineering

S.Y. B. Tech. Curriculum (Programme- Electrical Engineering) w. e. f. A.Y. 2025-2026



Unit-III: Alternative Renewable Energy Sources	
 Biomass Energy: Types, Conversion Technologies, Biogas Production, 	
Hydro Power: Small and Large-Scale Systems,	06 Hrs
Ocean Energy: Tidal and Wave Power,	00 2225
 Geothermal Energy: Principles and Applications, Fuel Cells and Hydrogen Economy, 	
Smart Grid and Energy Storage	
Unit-IV: Energy Storage and Grid Integration	
 Types of Energy Storage Systems (Batteries, Flywheels, Supercapacitors, Pumpe Hydro), 	ed
 Grid-Connected Renewable Energy Systems, 	
 Energy Management in Smart Grids, 	0.5 **
 Demand Response Strategies, 	06 Hrs
 Economic and Environmental Considerations of Renewable Energy Deployment Future Trends in Sustainable Energy 	,

Course Outcomes (COs): After successful completion of the course, students will be able to:

СО	Statement
214.1	Analyze the effects of using traditional and renewable energy on the environment.
214.2	Evaluate which solar or wind system works best for different situations.
214.3	Compare different types of renewable energy like biomass, hydro, and geothermal
214.4	Design a simple energy system using storage and smart grid ideas.

Course Articulation Matrix: Mapping of Course Outcomes (COs) with Program Outcomes (POs)

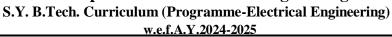
POs Cos/PSos	BTL	1	2	3	4	5	6	7	8	9	10	11	PSO1	PSO2
CO1	4	3	2	ı	2	1	3	2	-	1	1	2	3	2
CO2	5	3	2	2	2	2	3	-	-	1	-	2	3	2
CO3	5	3	2	1	2	2	3	-	-	1	-	2	3	2
CO4	6	3	2	3	2	3	3	-	1	2	2	2	3	3



FACULTY OF ENGINEERING & FACULTY OF MANAGEMENT,

(An Autonomous Institute)

Department of Electrical Engineering





Suggested Learning Resources:

Text Books:

Sr. No	Title	Edition	Author(s)	Publisher	Year
1	Renewable Energy: Power for a Sustainable Future	4th	Godfrey Boyle	Oxford University Press	2017
2	Solar Engineering of Thermal Processes	4th	John A. Duffie, William A. Beckman	Wiley	2013
3	Wind Energy Explained: Theory, Design, and Application	2nd	James F. Manwell, Jon G. McGowan	Wiley	2009

Reference Books:

Sr. No	Title	Edition	Author(s)	Publisher	Year
1	Biomass for Renewable Energy, Fuels, and Chemicals	1st	Donald Klass	Academic Press	1998
2	Smart Grids: Fundamentals of Design and Analysis	1st	James Momoh	Wiley	2012

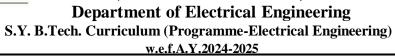
Useful Link /Web Resources:

- 1 https://www.ieee.org
- 2 https://ndl.iitkgp.ac.in/



FACULTY OF ENGINEERING & FACULTY OF MANAGEMENT,

(An Autonomous Institute)





Course Title:- Electrical Technology (Open Elective -I)					
Course Code:-EE24-215-OE-I	Semester:-III				
Teaching Scheme L-T-P:-3-1-0	Credits: 4				
Evaluation Scheme: ISE 20 Marks, MSE -30 Marks, INT-25 Marks	ESEMarks:50 Marks				

Prior Knowledge of:	Basic Electrical Engineering concepts & Electrical Machines Fundamentals.

Course Descriptions	This course provides a foundational understanding of electrical machines, heating systems, and electrical drives used in industrial and domestic applications. The subject introduces students to the principles, construction, and operation of DC motors, single-phase and three-phase induction motors, fractional horsepower (FHP) motors, and various electric heating methods. The course also
	covers motor control techniques, performance evaluation, and drive systems used for mechanical load operations in real-world
	applications like elevators, pumps, and conveyors.

Course Objectives:

215.1	To learn the basic principles of operation of rotating electric machines
215.2	To explore AC & DC Systems

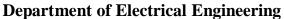
Curriculum Details:

Course	Course Contents				
Unit-I :	DC motors				
•	Construction, Working, Types,				
•	Back emf, Speed equation, Torque equation, Speed torque characteristics,				
•	Power losses in d.c. Motors.	07 Hrs			
•	Need of starter, 3 point starter, 4 point starter.				
•	Speed control of D.C. Shunt and series motor (numerical treatment on speed control methods). Reversal rotation of D.C motor				
Unit-II	Single-Phase Induction Motor				
•	Construction and working principle				
•	Difference between single-phase and three-phase induction motors	07Hrs			
•	Types of Single-Phase Induction Motors				
•	Applications and limitations				

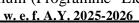


FACULTYOFENGINEERING& FACULTYOFMANAGEMENT,

(An Autonomous Institute)



S. Y. BTech. Curriculum (Programme- Electrical Engineering)





	Course Contents	Duration
Unit-II	I Three Phase Induction Motor	
•	Construction, Types, Working,	
•	Speed equation, Torque equation, Starting torque, full load torque,	0711
•	Torque speed characteristics,	07Hrs
•	Power stages in motor, Advantages of 3- Phase Induction motor.	
	(Numerical treatment on power stages)	
Unit-I	V Electric Heating	
•	Construction and Working of - Direct & Indirect resistance Heating,	
•	Direct arc furnace, Indirect arc furnace,	07Hrs
•	Horizontal Core type induction furnace, Coreless induction furnace.	U/HIS
	(Numerical treatment on Electrical to Thermal energy conversion)	
Unit-V	Fractional Horse Power Motors	
•	Construction, Working, characteristics and Applications of Single phase permanent capacitor type Induction motor,	07Hrs
•	AC servo motor, DC servo motor,	
•	Stepper motor (VR type and PM type)	
Unit-V	I Electrical Drives	
•	Types – Individual & Group drive, Advantages of electrical drives	
•	Nature of Mechanical loads With respect to speed-torque variation,	07Hrs
•	4 quadrant operation of DC motor.	
•	Criteria for selection of motors for applications like lathe, Traction, pumps, Conveyors, Lift, etc	

Course Outcomes (COs): After successful completion of the course, students will be able to:

CO	Statement
215.1	Analyze the performance of AC & DC Motors.
215.2	Evaluate effectiveness of different heating methods in industrial applications.
215.3	Differentiate the construction and applications of fractional horsepower motors &different electrical drive systems

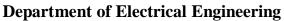
Course Articulation Matrix: Mapping of Course Outcomes (COs) with Program Outcomes (POs)


POs/Cos/ PSOs	BTL	1	2	3	4	5	6	7	8	9	10	11	PSO1	PSO2
CO1	4	3	3	2	2	3	-	-	-	-	-	-	3	2
CO2	4	3	2	2	-	2	3	-	-	-	-	-	2	2
CO3	5	2	2	3	-	2	-	1	2	2	2	-	3	3



FACULTYOFENGINEERING& FACULTYOFMANAGEMENT,

(An Autonomous Institute)







Suggested Learning Resources:

Text Books

Sr. N	Title	Edition	Author(s)	Publisher	Year
1	"A Textbook of Electrical Technology"	23rd	B.L.Theraja and A.K. Theraja	S. Chand & Company Ltd.	2005
2	Electrical Technology	2nd	-	3G E-Learning	2020

Reference Books:

Sr. No	Title	Edition	Author(s)	Publisher	Year
1	Electrical Technology	4th	U. A. Bakshi	Technical Publication Pune	2009
2	Utilisation of electric power &Electric traction	10	J.B.Gupta	S.K.Kataria &Sons	2012

Useful Link/Web Resources:

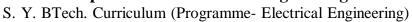
- 1. https://nptel.ac.in/courses/108/101/
- 2. https://www.coursera.org/browse/engineering/electrical-engineering
- 3. https://www.edx.org/learn/electrical-engineering

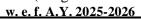


D.Y.PATIL TECHNICALCAMPUSFACULTYOFENGINEERING& FACULTYOFMANAGEMENT,

(An Autonomous Institute)









Course Title:-Industrial Management(HSSM)					
Course Code:-EE24-216	Semester:-III				
Teaching Scheme L-T-P:-2-0-0	Credits:2				
Evaluation Scheme –ISE-N.A. MSE-N.A.	ESE Marks:50 Marks				

Prior Knowledge of:	Basic Industrial Terminology relative to Management.						
Course Description	This course provides a comprehensive overview of the principles and practices necessary to effectively manage industrial operations, focusing on efficiency, productivity, and resource optimization across various sectors. Students will explore methods for improving efficiency, reducing costs, and enhancing productivity within industrial environments.						

Course Objectives:					
1. Build a good leader and managerial skills					
2.	Apply Knowledge for handling and execution of the project work.				

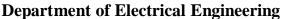
Curriculum Details:

Course Contents	Duration
Unit-01: Introduction to Management	
 Management: Introduction; Definition and Functions Management Approaches – Mintzberg's Ten Managerial Roles – Principles of Taylor; Henry Fayol; Weber; Parker Forms of Organization: Sole Proprietorship; Partnership; Company (Private and Public); Cooperative, Public Sector Vs. Private Sector Organization 	06Hrs
 Business Environment: Economic; Social; Political; Legal Unit-02 Functions of Management 	
 Definition of Management, Planning –Objectives, Steps in Planning, elements of planning, Organizing – Process of Organizing importance and principle of organizing, departmentation, Span of control. Staffing – Nature, Purpose, Scope, Human resource management, Policies, Recruitment procedure, training and development, appraisal methods. Leading – Leadership style, Communication process, Barriers, remedies, Motivation, importance Herzberg's theory, Maslow's theory, McGregor's theory. Controlling–Process, Requirement for control management 	08Hrs
Unit-03Modern Small Business Enterprises Types of small scale industries (SSI) stages in starting SSI Qualities required to be Entrepreneur, Government policies for SSI Problems of SSI,	06 hrs



FACULTYOFENGINEERING& FACULTYOFMANAGEMENT,

(An Autonomous Institute)



S. Y. BTech. Curriculum (Programme- Electrical Engineering) w. e. f. A.Y. 2025-2026



• Feasibility Report writing,

• Industrial Safety,

• Management Information System.

Unit-04 Functional areas of Management

• Production Management-Product mix, line balancing, break even analysis, Material Handling Equipment, TPM, Problem solving Techniques.

 Marketing Management –Principles & Functions, Types of Market, Market Research, Market Segmentation, Marketing Mix, Advertisement, Channel Of Distribution. 06hrs

Course Outcomes (COs): After successful completion of the course, students will be able to:

Course (Outcome:
1.	Analyze various classical and modern management theories, functions, and approaches to interpret the roles and responsibilities of managers in different organizational settings.
2.	Apply the key managerial functions—planning, organizing, staffing, leading, and controlling—by applying management principles and models to real-world business scenario
3.	Design the structure and workflow of a small-scale enterprise (SSI) by integrating entrepreneurial competencies, government support schemes, and industrial safety regulations.
4	Examine functional areas of production and marketing management to optimize operational efficiency through product mix, market segmentation, and distribution strategies.BT-4)

Course Articulation Matrix: Mapping of Course Outcomes (COs) with Program Outcomes (POs)

CO\PO/ PSO	BT Level	1	2	3	4	5	6	7	8	9	10	11	PSO 1	PSO 2
CO1	4	3	3	2	1	2	3	2	1	2	2	2	3	2
CO2	3	3	3	2	2	2	2	1	1	2	3	3	3	3
CO3	6	2	2	3	2	2	3	2	2	2	3	2	2	3
CO4	4	2	3	3	2	3	3	2	1	2	2	2	3	3



FACULTYOFENGINEERING& FACULTYOFMANAGEMENT,

(An Autonomous Institute)



S. Y. BTech. Curriculum (Programme- Electrical Engineering) w. e. f. A.Y. 2025-2026



Suggested Learning Resources:

Text Books:

Sr. No	Title	Edition	Author(s)	Publisher	Year
1	Industrial Management and Operation Research	6 ^t	Nandkumar Hukeri	Electrotech Publication.	2014
2	Industrial Engineering and Management	2 nd	O.P. Khanna	Dhanpat Rai Publications, Delhi.	2018

Reference Books:

Sr. No	Title	Edition	Author(s)	Publisher	Year
1	Essentials of Management: An International Perspective	8th	Koontz. H. and Weihrich. H	Tata McGraw-Hill, New Delhi	2010
2	Management, Today – Principles and Practice	1st	Gene Burton and Manab Thakur,	Tata McGraw Hill Publishing Company, New Delhi.	2002
3	Business Management	4th	J.P.Bose, S. Talukdar,	New Central Agencies (P) Ltd.	2009

Useful Link /Web Resources:

- 1. https://archive.nptel.ac.in/courses/110/107/110107150/
- 2. https://nptel.ac.in/courses/122108038

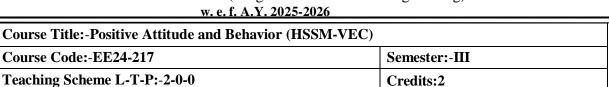


FACULTYOFENGINEERING& FACULTYOFMANAGEMENT,

(An Autonomous Institute)



S. Y. BTech. Curriculum (Programme- Electrical Engineering)



ESE Marks: N.A.

Prior Knowledge of:	Basic knowledge of English and Basic understanding of Attitude and
	self-esteem.

Course Description	A positive attitude and behavior involve a proactive, optimistic outlook and actions that are constructive and respectful, fostering a
_	positive environment and promoting personal and collective well-being.

Course	Objectives:
1.	Understand the personal well-being, improve relationships, enhance resilience, and promote overall success in life, both personally and professionally
2.	Enhance the positive aspects of yourself and your life can boost self-esteem and confidence, leading to a more positive self-image
3	Evaluate theoretical behavioral patterns of human beings at individual and group levels

Curriculum Details:

Course Code:-EE24-217

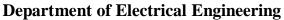
Evaluation Scheme: ISE-20 Marks, INT-30 Marks

Course Contents							
Unit-I Attitude & Motivation							
Attitude							
Factors affecting attitudes							
Positive attitude and Negative attitude	06 Hrs						
Ways to develop positive attitude							
Differences between personalities having positive and negative attitude							
Concept of motivation							
Factors leading to de-motivation							
Unit-II Self-esteem							
Term self-esteem							
• Symptoms	06 Hrs						
Do's and Don'ts to develop positive self-esteem							
Low self esteem							
Positive and negative self esteem.							
Interpersonal Relationships							
Defining the difference between aggressive, submissive and assertive behaviors							
Unit-III Other Aspects of Behavior							
Body language							
Conflict and Stress Management	06 Hrs						



FACULTYOFENGINEERING& FACULTYOFMANAGEMENT,

(An Autonomous Institute)



S. Y. BTech. Curriculum (Programme- Electrical Engineering) w. e. f. A.Y. 2025-2026



06 Hrs

	D		1 .11
•	Decision-	makıng	SK1IIS

- Leadership and qualities of a successful leader
- Character building
- Team-work and Time management
- Work ethics, Good manners and etiquette.

Unit-IV Individual Behavior

- Personality
- Types and Factors influencing personality
- Theories. Learning
- Types of learners
- The learning process and Learning theories.
- Perceptions
- Factors influencing perception
- Emotions and Moods in workplace

Course Outcomes (COs): After successful completion of the course, students will be able to:

CO	Statement
217.1	Understand the concept of positive attitude and concept of motivation
217.2	Explain the term self-esteem, Symptoms and advantages
217.3	Analyze the different aspects of behavior
217.4	Evaluate factors influencing personality and individual behavior

Course Articulation Matrix: Mapping of Course Outcomes (COs) with Program Outcomes (POs)


POs/Cos/ PSOs	BTL	1	2	3	4	5	6	7	8	9	10	11	PSO1	PSO2
CO1	2	2	2	1	1	1	2	3	2	2	2	3	2	-
CO2	2	2	2	1	1	1	2	3	2	2	2	3	1	-
СОЗ	3	2	3	2	2	2	3	3	3	3	3	3	1	-
CO4	4	2	3	2	2	2	3	3	3	3	3	3	1	-



FACULTYOFENGINEERING& FACULTYOFMANAGEMENT,

(An Autonomous Institute)







Suggested Learning Resources:

Text Books:

Sr.No	Title	Edition	Author(s)	Publisher	Year
1	Personality Development		Hurlock	Tata McGraw Hill	2006
2	Organizational Behavior	16th	Stephen P. Robbins and Timothy A. Judge	Prentice Hall	2014

Reference Books:

Sr.No	Title	Edition	Author(s)	Publisher	Year
1	Reducing Stress		Hindle, Tim	Dk Publishing	2003
2	Power of positive thinking		Mile	Rohan Book Company	2004
3	All about Self- Motivation		Pravesh Kumar	Goodwill Publishing House	2005

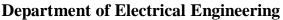
Useful Link/Web Resources:

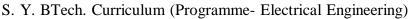
- 1. https://www.mayoclinic.org/healthy-lifestyle/stress-management/in-depth/positive-thinking
- 2. https://compass.rauias.com/ethics/relation-attitude-behaviour



FACULTYOFENGINEERING& FACULTYOFMANAGEMENT,

(An Autonomous Institute)









Course Title :- Field Project (FP)						
Course Code:- EE24-218-FP	Semester:- III					
Teaching Scheme L-T-P :- 0 - 0 - 4	Credits: 2					
Evaluation Scheme:- INT -50 Marks	ESE Marks: - N.A.					

Course Description:	The Field Project integrates academic learning with community service,
•	allowing Electrical Engineering (EE) students to apply their technical skills
	in real-world settings. This course aims to provide social responsibility,
	enhance problem-solving skills, and provide practical experience through
	direct involvement in community projects.

Course Objectives:

1.	To conduct thorough community needs assessments and analyze data to identify specific challenges and opportunities for engineering interventions.
2.	To apply engineering principles, techniques, and methodologies effectively to develop innovative solutions that address identified community needs.

Curriculum Details:

Course Contents

List of Field Project Activities:

- 1. Solar Power Installation for Community Centers: Design and install solar panels for local schools, libraries, or community centers to provide them with sustainable energy solutions.
- 2. Energy Audits for Local Homes and Businesses: Conduct energy audits to help residents and businesses identify ways to reduce energy consumption and costs.
- 3. Smart Lighting Systems: Develop and install smart lighting solutions for public parks or community areas to enhance energy efficiency and safety.
- 4. Water Purification Systems: Create and implement water purification systems in areas with limited access to clean drinking water.
- 5. Public Wi-Fi Networks: Set up free Wi-Fi hotspots in underserved areas to help bridge the digital divide.
- 6. Electric Vehicle Charging Stations: Design and install EV charging stations in public spaces to encourage the use of electric vehicles.
- 7. Assistive Technology for Disabled Individuals: Create custom electronic devices or systems to aid individuals with disabilities in the community.
- 8. Renewable Energy Workshops: Conduct workshops on building small-scale renewable energy projects, like wind turbines or solar chargers, to educate and empower the community.
- 9. Smart Irrigation Systems: Design and implement smart irrigation systems for community gardens or local farms to optimize water usage and improve crop yields.
- 10. E-Waste Recycling Program: Set up a program to collect and properly recycle electronic waste, educating the community on the importance of e-waste management.
- 11. Home Automation for Elderly: Install simple home automation systems for elderly residents to enhance their safety and convenience.

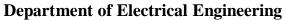
*Note-

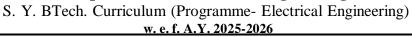
Students must deliver a final presentation and submit a comprehensive report as the end of their project. The final presentation should be a concise, visually engaging slide deck that includes an introduction, methodology, results with data visualizations, discussion, and conclusion, followed by a Q&A session to address audience queries. Concurrently, students must submit a detailed report that documents every aspect of their project from start to finish. This report should adhere to the specified guidelines and include sections such as the title page, abstract, introduction, methodology, results, discussion, and conclusion, providing in-depth information and supporting evidence for the project's findings.



FACULTYOFENGINEERING& FACULTYOFMANAGEMENT,

(An Autonomous Institute)







Course Outcomes (COs): After successful completion of the course, students will be able to:

СО	Statement
218.1	Apply technical knowledge and skills to develop and implement community service projects
218.2	Identify and analyze community needs to design appropriate engineering solutions.
218.3	Collaborate effectively with team members and community stakeholders to achieve project goals.
218.4	Reflect on the ethical, social, and professional implications of engineering projects within the community.

Course Articulation Matrix: Mapping of Course Outcomes (COs) with Program Outcomes (POs)


POs/Cos/ PSos	BTL	1	2	3	4	5	6	7	8	9	10	11	PSO 1	PSO 2
CO1	3	3	2	3	2	3	2	-	2	-	2	2	3	3
CO2	4	2	3	3	2	2	3	2	-	-	2	2	3	1
CO3	5	-	2	2	-	-	2	2	3	3	3	2	1	3
CO4	5	-	2	2	-	3	3	2	2	2	-	2	3	3



D.Y.PATIL TECHNICALCAMPUSFACULTYOFENGINEERING& FACULTYOFMANAGEMENT,

(An Autonomous Institute)







Course Title: Finishing School Training III(MC)					
Course Code: EE24-219	Semester: III				
Teaching Scheme: L-T-P: 3-0-0	Credits: Audit				
Evaluation Scheme: GRADE	ESE Marks: GRADE				

Prior	
Knowledge of:	Mathematics, Logical

Course Objectives:

1.	To develop strong quantitative aptitude and problem-solving skills for various competitive and placement exams.
2.	To enhance logical reasoning and critical thinking abilities for effective decision-making.
3	To improve verbal aptitude, reading comprehension, and advanced grammar for effective communication.
4.	To train students in data interpretation techniques for analyzing and understanding numerical data.

Curriculum Details

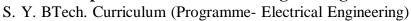
Course Contents					
UNIT I: Aptitude Training					
A) Quantitative Aptitude: Arithmetic, Algebra & Calculus, Geometry & Mensuration,					
Probability & Statistics.					
B) Logical Reasoning: Puzzles, Series & Sequences, Blood Relations, Coding-Decoding,					
Logical Deduction.					
C) Data Interpretation: Bar Graphs, Pie Charts, Line Graphs, Tables.					
UNIT II: Revision					
	8 Hrs				
A) Mock Tests & Assessments: Practice tests for Aptitude and Verbal.	OHIS				
B) Review Sessions : Doubt Clearing Sessions, recap of key concepts.					



FACULTYOFENGINEERING& FACULTYOFMANAGEMENT,

(An Autonomous Institute)







w. e. f. A.Y. 2025-2026

Course Outcomes (COs): Upon successful completion of this course, students will be able to:

CO	Statements
219.1	Apply advanced mathematical concepts such as arithmetic, algebra, calculus, probability, and statistics in problem-solving.
219.2	Solve complex logical reasoning problems, including puzzles, coding-decoding, and logical deductions.
219.3	Interpret and analyze data using bar graphs, pie charts, line graphs, and tables.
219.4	Successfully attempt mock tests and assessments to gauge their readiness for competitive exams and placements.
219.5	Clarify doubts and reinforce learning through review sessions and concept recaps.

Course Articulation Matrix: Mapping of Course Outcomes (COs) with Program Outcomes (POs)

POs Cos/Psos	BTL	1	2	3	4	5	6	7	8	9	10	11	12	PSOs 1	PSOs 2
CO1	2	3	2	-	ı	-	ı	ı	-	-	-	ı	ı	-	-
CO2	2	3	2	-	1	-	1	1	-	-	-	1	1	-	ı
CO3	2	3	2	-	-	-	-	-	-	-	-	-	-	-	-
CO4	2	3	2	-	-	-	-	-	-	-	-	-	-	-	-
CO5	2	2	2	-	-	-	-	-	-	-	-	-	-	-	-

Useful Link /Web Resources:

www.campuscredentials.com www.prepcrazy.com

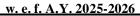



FACULTYOFENGINEERING& FACULTYOFMANAGEMENT,

(An Autonomous Institute)



S. Y. BTech. Curriculum (Programme- Electrical Engineering)





Prior Knowledge of:	Basic knowledge of electrical engineering, Basic Knowledge of electric and magnetic field, Basic Mathematics
---------------------	--

Course Objectives:

1	To equip students with the ability to apply various circuit analysis methods such as mesh
1.	analysis, nodal analysis, and superposition theorem.
2	To familiarize students with two-port network parameters, their inter-relationships, and their
2.	use in analyzing electrical networks
3.	To develop understanding of AC circuit behavior, including Phasor analysis, resonance
٥.	phenomena, and power measurement in single-phase and three-phase circuits.
4	To introduce Laplace transform techniques for solving differential equations related to
4.	electrical circuits and for determining system responses in the s-domain.

Course Contents	Duration
Unit-I: Analysis of DC Circuits	
Active and passive elements	
Independent and dependent sources	
Energy stored in inductance and capacitance	06 Hrs
Kirchhoff's laws	
Node voltage method, Mesh current method including super node and super mesh	
analysis	
Source transformations	
Star-delta transformations	
Unit-II: Network Theorems	
Superposition theorem	
Thevenin's theorem	
Norton's theorem	07 Hrs
Maximum power transfer theorem	
Tellegen's theorem	
Application of theorems for both AC and DC circuits	
Unit-III: Single phase and Poly phase circuits	
RMS and average values of periodic sinusoidal and non- sinusoidal waveforms	05.11
Phasor representation	07 Hrs
Steady-state response of series, parallel and series-parallel circuits	
Impedance, Admittance	
Resonance: Series and parallel circuits, Bandwidth and Q-factor	
 Analysis of balanced and unbalanced 3-phase circuits. 	
Star and delta connections	

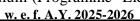


FACULTYOFENGINEERING& FACULTYOFMANAGEMENT,

(An Autonomous Institute)



S. Y. BTech. Curriculum (Programme- Electrical Engineering)





Measurement of three-phase power for balanced and unbalanced load	
Unit-IV Two Port Network Open circuit impedance Short circuit admittance parameter Transmission parameter Hybrid parameters Relationship among different parameters	6 Hrs
 Network functions for two port network Unit –V First order and Second Order Circuit Source free R-C Circuit, Source free R-L Circuit, Step Response of R-C Circuit, Step Response of R-L Circuit Transient analysis. Initial condition of switched circuits Unit step, ramp and impulse function Response of R-C, R-L series circuit to these signals Second order circuits: Source free Series RLC circuit Step response of series R-L-C Circuit General second order circuits 	8 Hrs
 Unit -VI Network Solution using Laplace transform Introduction to Laplace transform, Properties of Laplace transforms, impulse function, application to solution of differential equation describing voltage-current relationship for circuit in time domain, transformed circuit, transfer function, Determination of Initial Conditions 	7 Hrs

Course Outcomes (COs): After successful completion of the course, students will be able to:


CO	Statement
221.1	Analyze DC electrical circuits using basic laws (Kirchhoff's laws) and techniques such as node voltage, mesh current, source transformations, and star-delta transformations.
221.2	Apply network theorems to both AC and DC circuits for simplification and analysis.
221.3	Solve and interpret the transient response of first-order (RC, RL) and second-order (RLC) circuits to various excitations
221.4	Apply Laplace transform techniques for solving electrical networks, analyzing circuit behavior in the s-domain, and determining system response and initial conditions.

IL

D.Y.PATIL TECHNICALCAMPUS

FACULTYOFENGINEERING& FACULTYOFMANAGEMENT,

(An Autonomous Institute)





S. Y. BTech. Curriculum (Programme- Electrical Engineering) w. e. f. A.Y. 2025-2026

Course Articulation Matrix: Mapping of Course Outcomes (COs) with Program Outcomes (POs)

POs/Cos/ PSos	BTL	1	2	3	4	5	6	7	8	9	10	11	PSO1	PSO2
CO1	3	3	3	3	3	1	-	1	-	1	2	1	3	3
CO2	3	3	3	3	3	1	-	1	-	1	2	1	3	3
CO3	4	3	3	3	3	-	-	-	1	2	2	1	3	3
CO4	3	3	3	3	3	1	-	-	1	2	2	1	3	3

Suggested Learning Resources:

Text Books:

Sr. No.	Title	Edition	Author(s)	Publisher	Year
1	Fundamentals of Electric Circuits	7th	Alexander and Sadiku	McGraw Hill Education	2022
2	Network Analysis	3rd	Van Valkenburg	Pearson Education India	2015
3	Circuit Theory: Analysis and Synthesis	1 st	A. Chakrabarti	Dhanpat Rai & Co.	2018

Reference Books:

Sr. No	Title	Edition	Author(s)	Publisher	Year
1	Circuit Analysis: Theory and Practice	5 th	Allan H. Robbins & Wilhelm C. Miller	Cengage	2013
2	Engineering Circuit Analysis	8 th	William H. Hayt & Jack E. Kemmerly	McGraw Hill Education	2015

Useful Link/Web Resources:

- 1. DELNET-http://www.delnet.in
- 2. NDL-http://ndl.iitkgp.ac.in
- 3. N-LIST-http://www.nlist.inflib.ac.in
- 4. NPTEL Link: https://archive.nptel.ac.in/courses/108/105/108105159/

DYPATIL TECHNICAL CAMPUS TALSANDE

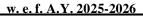
D.Y.PATIL TECHNICALCAMPUS

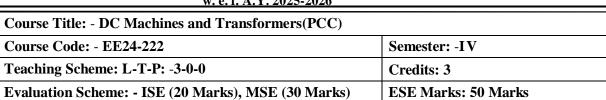
FACULTYOFENGINEERING& FACULTYOFMANAGEMENT,

(An Autonomous Institute)



S. Y. BTech. Curriculum (Programme- Electrical Engineering)





Prior Knowledge of:	Basic knowledge of electrical engineering, Basic Knowledge of electric and magnetic field
---------------------	---

Course Objectives:

1	Understand the fundamental principles and working mechanisms of single-phase and three-
1.	phase transformers.
2	Analyze and interpret the electrical and magnetic behavior of transformers through phasor
2.	diagrams, voltage regulation, efficiency calculations, and performance characteristics.
2	Investigate the principles of electromechanical energy conversion and the operational aspects
3.	of DC machines.
4.	Examine characteristic analysis and testing of DC generators, motors and to determine
	performance, efficiency, and speed control.

Course Contents	Duration
Unit-I: Single Phase Transformers	
Single-phase Transformer-EMF equation	
Equivalent circuit refer to either side	
• Transformer on different loads	
Phasor diagram	06 Hrs
 Voltage regulation, Losses 	
 Efficiency, maximum efficiency, energy efficiency 	
 Performance characteristics 	
• Testing.	
Unit-II: Three Phase Transformers	
 Construction 	
 working principle 	
 connections, factors affecting the choice of connection 	06 Hrs
 voltage phasor diagram, vector groups 	
• open delta or V-V connection	
 performance characteristics 	
Unit-III: Applications, Standards, and Troubleshooting of Transformers	
 Applications of various transformers 	07 Hrs
• Scott connections	
 autotransformers 	
 troubleshooting of various transformers, 	
 study of relevant Indian Standard Specifications 	

DY PATIL TECHNICAL CAMPUS TALSANDE

D.Y.PATIL TECHNICALCAMPUS

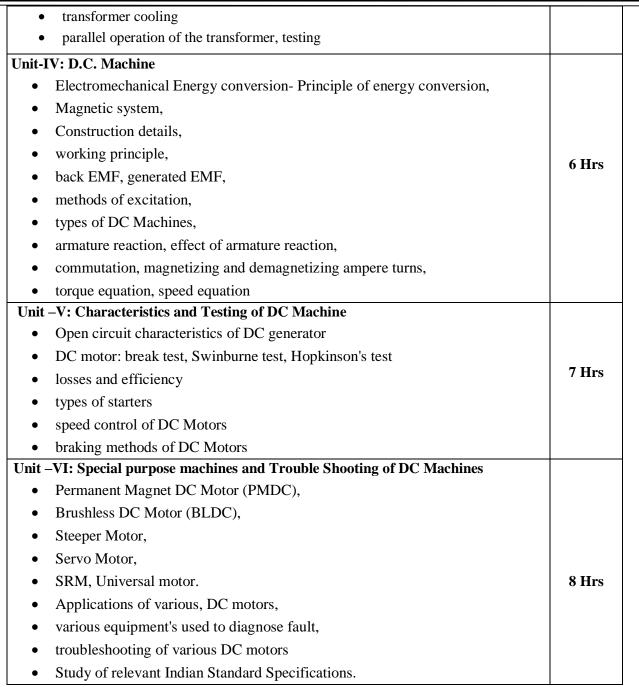
FACULTYOFENGINEERING& FACULTYOFMANAGEMENT,

(An Autonomous Institute)

Department of Electrical Engineering

S. Y. BTech. Curriculum (Programme- Electrical Engineering)









FACULTYOFENGINEERING& FACULTYOFMANAGEMENT,

(An Autonomous Institute)

Department of Electrical Engineering





S. Y. BTech. Curriculum (Programme- Electrical Engineering) w. e. f. A.Y. 2025-2026

Course Outcomes (COs): After successful completion of the course, students will be able to:

CO	Statement
221.1	Explain working principle and operation of single-phase and three-phase transformers
221.2	Analyze performance with different applications of three-phase transformers.
221.3	Evaluate performance and interpret characteristics of DC machines.
221.4	Interpret suitable DC Machine and transformer for industrial applications.

Course Articulation Matrix: Mapping of Course Outcomes (COs) with Program Outcomes (POs)

POs/Cos/ PSOs	BTL	1	2	3	4	5	6	7	8	9	10	11	12	PSO1	PSO2
CO1	2	3	-	2	-	-	2	2	-	-	-	-	3	2	2
CO2	4	3	3	-	3	2	2	-	1	-	-	-	2	3	3
СОЗ	5	3	3	3	3	2	-	-	-	-	-	3	2	3	3
CO4	2	3	3	3	3	2	-	1	-	2	2	2	3	2	2

Suggested Learning Resources:

Text Books:

Sr. No.	Title	Edition	Author(s)	Publisher	Year
1	Electrical Technology (Volume II)	1 st	B. L. Theraja	S. Chand	2005
2	Electric Machines	3 rd	Ashfaq Husain Haroon Husain	Dhanpat Rai & Co.	2015
3	Electric Machinary	6 th	A E. Fitzgerald	McGraw Hill Education	2017

Reference Books:

Sr. No	Title	Edition	Author(s)	Publisher	Year
1	Electrical Machinary	1 st	P. S. Bimbhra	Khanna Publishing	2021
2	Electrical Machines	4 th	S K Bhattacharya	McGraw Hill Publications	2017

Useful Link/Web Resources:

- 1. DELNET-http://www.delnet.in
- 2. NDL-http://ndl.iitkgp.ac.in
- 3. N-LIST-http://www.nlist.inflib.ac.in
- 4. NPTEL Link: https://archive.nptel.ac.in/courses/108/105/108105155/



FACULTYOFENGINEERING& FACULTYOFMANAGEMENT,

(An Autonomous Institute)



S. Y. BTech. Curriculum (Programme- Electrical Engineering) w. e. f. A.Y. 2025-2026



Course Title :- DC Machines and Transformers Lab(PCC)	
Course Code: - EE24-222L	Semester:- IV
Teaching Scheme L-T-P :-0- 0 - 2	Credits: 1
Evaluation Scheme: INT -25 Marks	OE/POE Marks: 25 Marks

Prior Knowledge of:	Ohm's Law, Kirchhoff's Laws, Series and parallel circuits Power,				
	energy, voltage, current relationships, Basic AC and DC circuit theory				

	This laboratory course is designed to provide hands-on experience and							
	practical understanding of DC machines and single-phase transformers,							
Course	which are fundamental components in electrical engineering. The course							
Description	emphasizes the construction, working principles, characteristics, performance							
	evaluation, testing procedures, and speed control techniques of DC shunt and							
	series motors, as well as various methods of testing transformers such as							
	open circuit, short circuit, load test, and Sumpner's test.							

Course (Course Objectives:							
1.	To provide foundational understanding of the construction, working principles, and operation of DC machines and transformers.							
2.	To familiarize students with various testing methods used to evaluate performance characteristics of DC motors and transformers.							
3.	To enhance practical skills in setting up electrical machines, taking measurements, interpreting data, and drawing performance conclusions.							


List of Experiments	Duration					
Experiment 1: Study of Starters used for DC Machine						
Experiment 2: Determination of Open circuit characteristics of D.C Generator	02 Hrs					
Experiment 3: Speed control of DC Shunt motor by armature voltage control method	02 Hrs					
Experiment 4: Speed control of DC Shunt motor by flux control method	02 Hrs					
Experiment 5: Speed control of DC Series motor by flux control method	02 Hrs					
Experiment 6: Load Test on DC Shunt Motor	02 Hrs					
Experiment 7: To perform Swinburne's test on DC shunt motor						
Experiment 8: To perform short circuit & open circuit test on single phase transformer	02 Hrs					
Experiment 9: To perform load test on single phase transformer	02 Hrs					
Experiment 10: To perform Polarity test on a single phase transformer.						
Experiment 11: To perform sumpner's test on single phase Transformer	02 Hrs					



FACULTYOFENGINEERING& FACULTYOFMANAGEMENT,

(An Autonomous Institute)







w. e. f. A.Y. 2025-2026

Course Outcomes (COs): After successful completion of the course, students will be able to:

CO	Statement
222L.1	Understand the operation, working principle, and characteristics of DC machines and transformers.
222L.2	Analyze and evaluate the performance of DC machines and transformers under various operating conditions.
222L.3	Apply speed control techniques for DC machines in different configurations.
222L.4	Perform tests to determine key operational characteristics of DC machines and transformers and apply them to real-world applications

Course Articulation Matrix: Mapping of Course Outcomes (COs) with Program Outcomes (POs)

POs/Cos/ PSOs	BTL	1	2	3	4	5	6	7	8	9	10	11	PSO1	PSO2
CO1	2	3	-	-	-	2	-	-	-	1	1	-	3	-
CO2	4	3	2	-	3	2	-	-	-	-	2	-	3	2
CO3	3	3		3	2	2	-	-	-	-	-	-	3	3
CO4	5	3	2	-	3	3	-	-	-	-	2	-	3	3

Suggested Learning Resources:

Text Books:

Sr. No	Title	Edition	Author(s)	Publisher	Year
1	Electrical Machines	3 rd	D.P. Kothari, I.J. Nagrath	McGraw Hill Education	2017
2	Electric Machines	3 rd	Ashfaq Hussain	Dhanpat Rai & Co.	2015
3	Theory and Performance of Electrical Machines	2 nd	J.B. Gupta	S.K. Kataria & Sons	2015

Reference Books:

Sr. No	Title	Edition Author(s)		Publisher	Year
1	Electrical Machinery	7^{th}	P.S. Bimbhra	Khanna Publishers	2011
2	Electric Machinery Fundamentals	10 th	Stephen J. Chapman	McGraw Hill Education	2010



D.Y.PATIL TECHNICALCAMPUSFACULTYOFENGINEERING& FACULTYOFMANAGEMENT,

(An Autonomous Institute)



F. Y. B. Tech. Curriculum (Programme- Electrical Engineering) w. e. f. A.Y. 2024-2025



Course Title :- Power Electronics(PCC)				
Course Code:- EE24-223	Semester:- IV			
Teaching Scheme L-T-P :-2 - 0 - 0	Credits: 2			
Evaluation Scheme: ISE-20 Marks, MSE -N.A.	ESE Marks: 30 Marks			

Prior Knowledge of:	Basic Electrical Engineering, Basic electronics
---------------------	---

Course Objectives:

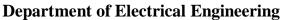
1.	Introduce basic theory of power semiconductor devices and passive components, their practical applications in power electronics.
2.	Impart skills of analysis for different types of converters such as rectifiers, controlled converters, inverters and choppers.
3.	Acquainted with design of different types of converters such as rectifiers, controlled converters, inverters, choppers and their associated control circuit
4.	Provide strong foundation for further study of power electronic circuits and systems.

Course Contents	Duration
Unit- I: Power Semiconductor Devices	
Introduction to Power Electronics	
Classification of power converters	07 Hrs
Construction and characteristics of Thyristors, MOSFET, IGBT, TRIAC and GT	О
Comparison of Controllable switches.	
Unit-II: AC-DC Converters	
Single phase half wave uncontrolled rectifiers with R and RL configurations	
single phase full wave uncontrolled center tapped and bridge type rectifiers	
Three phase half wave and full wave uncontrolled rectifier	
Principle of phase control	08 Hrs
Single phase half wave controlled rectifiers with R and RL configurations	
single phase full wave controlled center tapped and bridge type rectifiers	
Three phase half wave and full wave uncontrolled rectifier	



FACULTY OF ENGINEERING & FACULTY OF MANAGEMENT,

(An Autonomous Institute)



S. Y. B.Tech. Curriculum (Programme-Electrical Engineering) w.e.f. A.Y.2025-2026



Course Contents	Duration
Unit-III: DC-DC Converters	
Principle of step-down and step-up choppers	
• control strategies for chopper	
• chopper configurations	
• quadrants of operations	07 Hrs
Buck converter	
Boost converter	
Buck-Boost converter	
Unit-IV: DC - AC Converters and cycloconveters	
Principle of inverter	
Single phase half bridge and full bridge inverter	
Three phase- six-step inverter in 120-degree mode	06.44
Three phase- six-step inverter in 180-degree mode	06 Hrs
Principle of AC voltage controllers,	
Single phase cycloconveters	
Three phase cycloconverters	

Course Outcomes (COs): After successful completion of the course, students will be able to:

CO	Statement			
Describe basic operation and compare performance of various power semicondu				
223.1	devices, passive components and switching circuits			
223.2	Analyze the different topologies of converters.			
223.3	Explain working principles and characteristics of cycloconverters.			


Course Articulation Matrix: Mapping of Course Outcomes (COs) with Program Outcomes (POs)

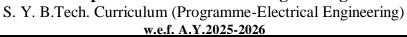
				•							•		•	
POs/Cos/ PSOs	BTL	1	2	3	4	5	6	7	8	9	10	11	PSO1	PSO2
CO1	2	3	2	-	-	-	-	-	_	-	-	-	3	2
CO2	4	3	3	2	2	2	-	-	-	-	-	-	2	2
CO3	2	3	2	-	-	-	-	-	-	-	-	-	2	2



FACULTY OF ENGINEERING & FACULTY OF MANAGEMENT,

(An Autonomous Institute)







Suggested Learning Resources:

Text Books:

Sr. No	Title	Edition	Author(s)	Publisher	Year
1	Power Electronics	5th	P. S. Bimbhra	Khanna Publishers	2020
2	Power Electronics - circuits, devices and applications	4th	M. H. Rashid	PHI, New Delhi	2017

Reference Books:

Sr. No	Title Edition		Author(s)	Publisher	Year
1	Power Electronics	2nd	P.C. Sen	Tata McGraw-Hill Publishing	2017
2	Power Electronics	2nd	M. D. Singh & K. B. Kanchandhani	Tata McGraw, Hill Publishing	2008

Useful Link /Web Resources:

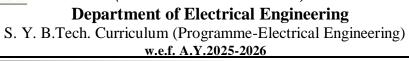
NPTEL link: https://archive.nptel.ac.in/courses/108/102/108102145/



D. Y. PATIL TECHNICAL CAMPUSFACULTY OF ENGINEERING & FACULTY OF MANAGEMENT,

(An Autonomous Institute)







Course Title :- Power Electronics Lab				
Course Code: -EE24-223L	Semester:- IV			
Teaching Scheme L-T-P :-0- 0 - 2	Credits: 1			
Evaluation Scheme: INT -25 Marks	OE/POE Marks: 25 marks			

Prior Knowledge of:	Basic understanding of circuit theory, including Ohm's Law, Kirchhoff's
	Laws and Basic Semiconductor Physics

Course Description	The Power Electronics Laboratory provides hands-on experience					
	with the fundamental principles and applications of power					
	electronic devices and circuits. This course covers the practical					
	implementation of rectifiers, inverters, DC-DC converters, and					
	motor drive circuits using power semiconductor devices such as					
	diodes, thyristors, MOSFETs, and IGBTs. Students will learn to					
	design, simulate, and test power electronic circuits, analyze their					
	performance					

Course Objectives:				
1.	Understanding the basic working of different semiconductor switches			
2.	Design and implement rectifiers, inverters, and DC-DC converters.			
3.	Perform simulations using software tools like MATLAB/Simulink			

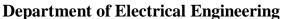
List of Experiments	Duration
Experiment 1: Study of Characteristics of SCR/MOSFET/IGBT/TRIAC	02 Hrs
Experiment 2: Study of Single phase half and full controlled bridge converter	02 Hrs
Experiment 3: Study of Three phase half and full controlled bridge converter	02 Hrs
Experiment 4: Study of Single phase Cycloconverter	02 Hrs
Experiment 5: Study of Jone's Chopper	02 Hrs
Experiment 6: Study of Firing circuits of SCR	02 Hrs
Experiment 7: Study of Single phase PWM Inverter	02 Hrs
Experiment 8: Study and simulation analysis of Single phase diode bridge rectifier using MATLAB/Simulink	02 Hrs
Experiment 9: Study and simulation analysis of Single phase Controlled rectifier using MATLAB/Simulink	02 Hrs
Experiment 10: Study and simulation analysis of Three phase diode rectifier using MATLAB/Simulink	02 Hrs

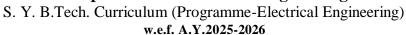
DYPATIL TECHNICAL CAMPUS TALSANDE

D. Y. PATIL TECHNICAL CAMPUS

FACULTY OF ENGINEERING & FACULTY OF MANAGEMENT,

(An Autonomous Institute)







Experiment 11: Study and simulation analysis of Three phase Controlled rectifier using	02 Hrs
MATLAB/Simulink	

Course Outcomes (COs): After successful completion of the course, students will be able to:

СО	Statement
223L.1	Understand and demonstrate the characteristics of power electronic devices.
223L.2	Analyze waveforms and experimental results to evaluate circuit behavior and component interactions.
223L.3	Implement and test different control strategies such as PWM in inverters and converters.
223L.4	Evaluate power converter performance based on simulation results, considering factors like efficiency, power quality, and harmonics

Course Articulation Matrix: Mapping of Course Outcomes (COs) with Program Outcomes (POs)

POs/Cos/ PSOs	BTL	1	2	3	4	5	6	7	8	9	10	11	12	PSO1	PSO2
CO1	2	3	2	2	2	-	-	-	-	2	-	2	1	3	2
CO2	4	3	2	2	2	1	-	-	-	2	-	2	1	3	3
CO3	3	3	3	3	3	2	-	-	-	2	-	2	1	3	3
CO4	5	3	3	3	3	3	-	-	-	2	-	2	1	3	3

Suggested Learning Resources:

Text Books:

Sr. No	Title	Edition	Author(s)	Publisher	Year
1	Power Electronics	5th	P. S. Bimbhra	Khanna Publishers	2020
2	Power Electronics - circuits, devices and applications	4th	M. H. Rashid	PHI, New Delhi	2017
3	Simulation of Power Electronics Circuits with MATLAB/Simulink	-	Farzin Asadi	Apress Berkeley, CA	2022

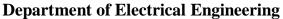
Reference Books:

Sr. No	Title	Edition	Author(s)	Publisher	Year
1	Power Electronics	2nd	P.C. Sen	Tata McGraw- Hill Publishing	2017
2	Power Electronics	2nd	M. D. Singh & K. B. Kanchandhani	Tata McGraw, Hill Publishing	2008



FACULTY OF ENGINEERING & FACULTY OF MANAGEMENT,

(An Autonomous Institute)



S. Y. B.Tech. Curriculum (Programme-Electrical Engineering) w.e.f. A.Y.2025-2026



Course Title :- Energy Storage for Renewable Energy Systems (MDM-02)			
Course Code:- EE24-224-MDM -II	Semester:- IV		
Teaching Scheme L –T-P:-2-0-0	Credits: 2		
Evaluation Scheme:-ISE-20 Marks INT-30 Marks	ESE Marks: N.A.		

Prior Knowledge of:	Basic knowledge of electrical systems, renewable energy sources, and						
_	power electronics. Familiarity with energy storage fundamentals,						
	thermodynamics, and grid integration is recommended.						

Course Descriptions

This course provides an in-depth study of energy storage technologies used in renewable energy systems. It examines the integration of storage with solar, wind, and other renewables, along with grid applications. Economic viability, sustainability, and future trends in energy storage solutions are also discussed.

Course Objectives:

1.	Recognize the role and importance of energy storage in renewable energy systems.
2.	Examine different energy storage technologies and their working principles.
3.	Explore the integration of energy storage with renewable sources and grid applications.
4.	Assess the economic and sustainability aspects of energy storage for renewables.

Course Contents	Duration
 Unit-I: Introduction to Energy Storage in Renewable Systems Need for energy storage in renewable energy systems Overview of renewable energy sources and their intermittency Classification of energy storage systems Performance parameters: Energy and power density, efficiency, cycle life Energy storage for off-grid and grid-connected applications Case studies on energy storage in renewable systems 	06 Hrs
 Unit-II: Electrochemical and Mechanical Energy Storage Technologies Batteries: Lead-Acid, Lithium-ion, Sodium-ion, Flow batteries Super capacitors: Working principle, advantages, and limitations Flywheel energy storage: Construction and working Pumped hydro storage: Operation, advantages, and limitations Compressed air energy storage (CAES) Performance comparison of different storage systems 	06 Hrs



FACULTYOFENGINEERING& FACULTYOFMANAGEMENT,

(AnAutonomous Institute)

Department of Second Year Engineering

S.Y. B. Tech. Curriculum (Programme- Electrical Engineering) w. e. f. A.Y. 2025-2026



 Unit-III: Thermal and Hydrogen-Based Energy Storage Thermal energy storage: Sensible, Latent, and Thermochemical storage Phase change materials (PCMs) and their applications Hydrogen storage: Production, storage methods, and fuel cells Role of hydrogen in renewable energy systems Integration of hydrogen storage with solar and wind power Environmental and economic considerations of hydrogen storage 	06 Hrs
 Unit-IV: Integration, Economic Feasibility, and Sustainability Integration of storage with solar, wind, and hybrid energy systems Smart grid and energy storage integration Economic feasibility and cost-benefit analysis of energy storage Life cycle assessment of energy storage systems Government policies and incentives for energy storage Future trends and advancements in renewable energy storage 	06 Hrs

Course Outcomes (COs): After successful completion of the course, students will be able to:

CO	Statement
224.1	Differentiate energy storage needs for various renewable sources based on their intermittency and application type.
224.2	Compare electrochemical and mechanical storage technologies in terms of performance and suitability.
224.3	Evaluate thermal and hydrogen-based energy systems for their environmental and economic impact.
224.4	Design a hybrid renewable energy system integrated with suitable storage, considering cost and sustainability.


Course Articulation Matrix: Mapping of Course Outcomes (COs) with Program Outcomes (POs)

POs/Cos/ PSOs	BTL	1	2	3	4	5	6	7	8	9	10	11	PSO1	PSO2
CO1	4	3	2		-	-	2	3	-	-		-	3	_
CO2	4	3	3	_	_	2	_	2	_	_	_	_	3	_
CO3	5	3	3	_	2	2	2	3	_	_	_	2	3	2
CO4	6	3	2	3	2	3	2	3	_	2	2	3	3	3



FACULTY OF ENGINEERING & FACULTY OF MANAGEMENT,

(An Autonomous Institute)



S. Y. B.Tech. Curriculum (Programme-Electrical Engineering) w.e.f. A.Y.2025-2026



Suggested Learning Resources:

Text Books:

Sr. No	Title	Edition	Author(s)	Publisher	Year
1	Energy Storage: Fundamentals, Materials, and Applications	2nd	Robert Huggins	Springer	2016
2	Energy Storage	2nd	Robert A. Huggins	Springe	2016

Reference Books:

Sr. No	Title	Edition	Author(s)	Publisher	Year
1	Handbook of Batteries	4th	David Linden, Thomas B. Reddy	McGraw Hill	2010
2	Battery Systems Engineering	1st	Christopher D. Rahn, Chao-Yang Wang	Wiley	2013

Useful Link /Web Resources:

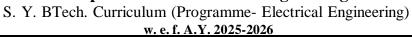
- 1. https://ndl.iitkgp.ac.in
- 2. https://www.sciencedirect.com
- 3. https://www.ieee.org



D.Y.PATIL TECHNICALCAMPUSFACULTYOFENGINEERING& FACULTYOFMANAGEMENT,

(An Autonomous Institute)







Course Title :- microcontroller and It's Applications(OE-II)	
Course Code:-EE24-215-OE-II	Semester:- III
Teaching Scheme L-T-P :-2 - 0 - 0	Credits: 2
Evaluation Scheme: ISE-20 Marks	ESE Marks: 30 marks

Prior Knowledge of:	Basic	understanding	of	Analog	Electronics,	semiconductor	devices,
	Integrated Circuits.						

Course Description	A "Microcontroller and Applications" course typically provides an in-
_	depth study of microcontroller architecture, programming, and interfacing
	techniques, enabling students to design and implement embedded systems
	by applying these concepts to various real-world applications, often
	utilizing programming languages like C and assembly language to control
	external devices through the microcontroller's input/output ports.

Course Objectives:									
215.1	To describe basic knowledge of microcontrollers and their features.								
215.2	To provide skills for programming microcontroller for applications in Electrical Engineering.								
215.3	To enable students to interface and program different peripherals to microcontrollers.								

Course Contents	Duration
Unit- I Microcontroller Overview and 8051 Architecture	
Features and selection factors for Microcontroller	
 Block diagram of 8051 Microcontroller: CPU, input device, output device, n and buses 	nemory
Comparison of Microcontroller and Microprocessor	07 Hrs
Typical examples of Microcontrollers and Microprocessors	0, 1115
8051 Microcontroller: Architecture, Pin Configuration, Memory Organization	n,
System Clock. Special Function Registers, Program Status Word, Regi	isters,
I/O Ports	
Unit-II 8051 Programming	
Addressing Modes: Immediate, Register, Direct, Indirect, Indexed	
 Instruction set :Data Transfer, Arithmetic, Logical, Branching, Machine cont 	trol and 07 Hrs
Boolean	
 Assembly Language Programming (ALP): Data manipulation, Masking , operation 	, Stack



FACULTYOFENGINEERING& FACULTYOFMANAGEMENT,

(An Autonomous Institute)



S. Y. BTech. Curriculum (Programme- Electrical Engineering) w. e. f. A.Y. 2025-2026



Course Contents						
Unit-II	I Timers, Interrupts, Serial and Parallel Communication					
•	Configuration and Programming of Timer/Counter using Special Function Registers [SFRs]: TMOD, TCON, THx, TLx,	07 Hrs				
•	Configuration of interrupts using SFRs: IE, IP,					
•	Serial Communication SFRs: SCON, SBUF, PCON, Modes of serial communication					
•	Serial Communication using MAX 232					
Unit-IV	7 8051 Interfacing & Applications					
•	I/O Interfacing: Keyboard, Relays, LED, LCD, Seven Segment display, Stepper motor					
•	Temperature sensor (LM35) interfacing using ADC to 8051	07 Hrs				
•	Water Level controller design using 8051					
•	Stepper Motor Interfacing to 8051 to rotate in clockwise and anticlockwise direction					

Course Outcomes (COs): After successful completion of the course, students will be able to:

CO	Statement
215.1	Analyze the architecture, internal components, and system organization of the 8051 microcontroller including memory, I/O ports, and special function registers.
215.2	Develop and implement assembly language programs using appropriate addressing modes and instruction sets to perform arithmetic, logical, and control operations.
215.3	Apply input/output devices such as LEDs, LCDs, relays, switches, and motors with the 8051 for real-time control applications.

Course Articulation Matrix: Mapping of Course Outcomes (COs) with Program Outcomes (POs)

CO/ PO/PS O	BT Level	1	2	3	4	5	6	7	8	9	10	11	PSO 1	PSO 2
CO1	4	2	2	2	1	2	0	1	1	2	1	1	2	2
CO2	6	2	2	2	2	2	1	2	2	2	1	1	3	2
CO3	3	2	2	2	2	2	2	2	2	2	1	1	3	2

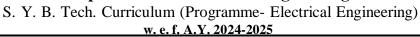
DY PATIL TECHNICAL CAMPUS TALSANDE

D.Y.PATIL TECHNICALCAMPUS

FACULTY OF ENGINEERING & FACULTY OF MANAGEMENT,

(AnAutonomous Institute)

Department of Electrical Engineering





Suggested Learning Resources:

Text Books:

Sr. No	Title	Edition	Author(s)	Publisher	Year
1	The 8051 Microcontroller and Embedded systems using Assembly and C	2nd	Muhammad Mazidi, Janice Mazidi and Rolin McKinlay	Pearson Education	2007
2	8051 Architecture, Programming and Applications	3rd	Kenneth Ayal	Delmar Cengage Learning	2007
3	Electronic Principles	9th	Albert P. Malvino , David J. Bates , Patrick E. Hoppe	McGraw Hill	2021

Reference Books:

Sr. No	Title	Edition	Author(s)	Publisher	Year
1	PIC Microcontroller and Embedded Systems using Assembly and C for PIC18	2 nd	Mazidi, RolinMc Kinlay and Danny Causey	Pearson Education	2007
2	Texas Instruments MSP 430 microcontroller: Guide and Datasheets				

Useful Link /Web Resources:

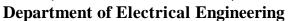
- 1. DELNET- http://www.delnet.in
- 2. NDL-http://ndl.iitkgp.ac.in
- 3. N-LIST- http://www.nlist.inflib.ac.in

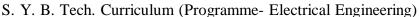
II

D.Y.PATIL TECHNICALCAMPUS

FACULTY OF ENGINEERING & FACULTY OF MANAGEMENT,

(AnAutonomous Institute)





w. e. f. A.Y. 2024-2025



Course Title :- Software Tools for Engineers(VSEC)				
Course Code:- EE24-226	Semester:- IV			
Teaching Scheme L-T-P :- 0 - 0 - 2	Credits: 2			
Evaluation Scheme:- INT -25 Marks	ESE Marks: N.A.			

Prior Knowledge of:	A general understanding of the basic concepts within Electrical engineering
	field. Differential and integral calculus is essential, especially for simulation
	and modeling tasks in engineering. Proficiency in using a computer for basic
	tasks like file management, using an operating system and installing software
	applications.

Course Description:	The course introduces students to a range of software tools and platforms
•	commonly used in engineering disciplines to support design, analysis,
	simulation, modeling, and decision-making. As engineering becomes more
	interdisciplinary and dependent on technology, proficiency in these tools is
	essential for modern engineers. Students will gain hands-on experience with
	the software and learn how to leverage these tools to improve the efficiency,
	accuracy, and effectiveness of their engineering solutions.

Course Objectives:

1.	To provide basic knowledge of software for developing, modeling and programming techniques.
2.	It intends to impart skills to implement different tool for electrical engineering application
3.	To solve electrical engineering problems with different tool.
4.	To design electrical systems with software.

List of Experiments / Lab Activities/Topics:

List of Experiments / Lab Activities/Topics

Perform experiments from following list using any professional software like MATLAB/Simulink, AutoCAD Electrical/EPLAN & Revit.

- To perform **basic commands** likes Arithmetic, variables in MATLAB
- To perform **basic commands** likes **V**ectors, matrices in MATLAB
- To study simple DC circuits (series circuits) to determine voltage, current, and power in MATLAB
- To study simple DC circuits (parallel circuits) to determine voltage, current, and power in MATLAB
- To study the behavior of AC circuits containing resistors (R), inductors (L), and capacitors (C) to determine impedance, voltage, current, and phase relationships.
- To generate and plot various signals in MATLAB (sine, cosine etc.)
- To generate and plot various signals in MATLAB (square, triangular etc.)
- To design various common electrical symbols (resistors, capacitors, inductors, switches, fuses, etc.).

DY PATIL TECHNICAL CAMPUS TALSANDE

D.Y.PATIL TECHNICALCAMPUS

FACULTY OF ENGINEERING & FACULTY OF MANAGEMENT,

(AnAutonomous Institute)

Department of Electrical Engineering



S. Y. B. Tech. Curriculum (Programme- Electrical Engineering)

w. e. f. A.Y. 2024-2025

- To design and draw simple electrical circuits, such as series circuits, using AutoCAD.
- To design and draw simple electrical circuits, such as parallel circuits, using AutoCAD.
- To design house wiring diagram and layout
- To design industrial wiring diagram and layout
- To draw single line diagram of power system
- To sketch different type Transmission tower
- To study the designing about frames and winding assembly of transformer.

Course Outcomes (COs): After successful completion of the course, students will be able to:

CO	Statement
226.1	Relate the role of software tools in engineering practice
226.2	Understand use and coding in different software tools used in electrical circuit design.
226.3	Solve engineering problems using computational methods
226.4	Create and modify engineering designs

Course Articulation Matrix: Mapping of Course Outcomes (COs) with Program Outcomes (POs)

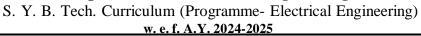
POs/Cos/ PSOs	BTL	1	2	3	4	5	6	7	8	9	10	11	PSO 1	PSO 2
CO1	2	3	2	2	-	3	-	-	-	-	-	2	2	3
CO2	2	3	2	2	2	3	-	-	2	-	2	2	3	3
CO3	3	3	3	2	3	3	-	-	2	-	2	3	3	2
CO4	6	2	2	3	2	3	2	-	2	-	2	2	2	3



FACULTY OF ENGINEERING & FACULTY OF MANAGEMENT,

(AnAutonomous Institute)

Department of Electrical Engineering





Suggested Learning Resources:

Text Books:

Sr. No	Title	Edition	Author(s)	Publisher	Year
1	MATLAB and its Applications in Engineering	2 nd	R. K. Bansal/A. K. Goel/M. K.Sharma	Pearson Education	2016
2	A Course in Electrical Machine Design	-	Dhanpat Rai and Co	A. K. Sawhney	2016

Reference Books:

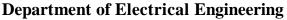
Sr. No	Title	Edition	Author(s)	Publisher	Year
1	Introduction to MATLAB for Engineers	3 rd	William Palm	McGraw Hill / Asia	2010
2	Design of Rotating Electrical Machines	2 nd	J. Pyrhonen, T. Jokinen, and V. Hrabovcova	John Wiley and Sons Inc.	2013

Useful Link /Web Resources:

- 1. NPTEL- https://archive.nptel.ac.in/courses/108/102/108102044/
- 2. NPTEL- https://onlinecourses.nptel.ac.in/noc20 ge05/preview
- 3. NPTEL- https://onlinecourses.nptel.ac.in/noc24_ee50/preview









S. Y. B. Tech. Curriculum (Programme- Electrical Engineering) w. e. f. A.Y. 2024-2025

Course Title :- Mini Project(VSEC)				
Course Code:- EE24-227	Semester:- IV			
Teaching Scheme L-T-P :- 0 - 0 - 2	Credits: 2			
Evaluation Scheme:- INT-50 Marks	ESE Marks: - N.A.			

Course Description:	The course offers students an opportunity to apply the knowledge and skills they					
0 0 m 2 0 0 0 0 1 p 0 1 0 1 1 1	have acquired throughout their academic program to a real-world or simulated					
	engineering problem. This hands-on project focuses on providing students with					
	practical experience in planning, designing, developing, and presenting a					
	solution to an engineering challenge. It serves as a bridge between theoretical					
	concepts and their application in real-world settings. he mini project will					
	culminate in a comprehensive project report and a final presentation, offering					
	students the opportunity to showcase their technical, analytical and					
	communication skills.					

Course Objectives:

Sr. No	
01	Develop technical skills related to circuit design, testing, and troubleshooting.
02	Promote critical thinking, creativity, and innovation in designing efficient and effective
	solutions.
03	Collaborate effectively, allocate resources, manage timelines, and deliver outcomes
	within specific constraints.
04	Involve in teamwork and project management.

Curriculum Details:

Course Contents

Higher Education and Case Study training

- Students shall form a group of 3 to 4 students, while forming a group shall not be allowed less than three or more than four students, as it is a group activity.
- Allocation of mentor.

Topic Selection

- Briefly interact with students to provide hand-holding for topic selection.
- Students should do survey and identify needs, which shall be converted into problem statement for mini project in consultation with faculty supervisor.
- Illustrative Examples: Any Industry or Societal Problem Finalization of Title.

Case Study Design

- If needed, provide hand-holding to students for finalizing objectives.
- Review the objectives of the case study groups.
- Identify what can be quantified related to your topic and how.
- Decide objectives for your case study.
- Continue reading especially recent work specific to your topic.
- Prepare a roadmap of your case study; identify what is to be measured on the field.
- Ensure student groups have finalized the objectives.

Survey Design

- Prepare a questionnaire and try it out with your group members as mock.
- Decide sampling strategy.



FACULTY OF ENGINEERING & FACULTY OF MANAGEMENT,

(AnAutonomous Institute)

Department of Electrical Engineering

S. Y. B. Tech. Curriculum (Programme- Electrical Engineering) w. e. f. A.Y. 2024-2025



Analysis Phase

- Students in a group shall understand problem effectively, propose multiple solution.
- The students have to work on different approaches and search for the different methodology to solve the problem in consultation with the project guide.
- The students have to finalize the best methodology to solve the problem in consultation with the project guide.
- Analyze the data

Fieldwork Data

- Collection: Collect quantitative data (e.g., statistics, usage metrics) and qualitative data (e.g., user stories, testimonials).
- Use data collection tools like questionnaires, observation checklists, and digital analytics.
- Ensure data accuracy and reliability through proper sampling and recording methods.

Trails and Experimentation

- Initial Setup and Configuration
- Concept Validation
- Feasibility Testing
- Prototyping
- Functionality Testing
- Bug Identification and Fixing Integration Testing
- Security Testing

Results

- Coordinator has to check and verify below points in term of result
- Functional Performance Accuracy and Precision
- Efficiency
- Safety

Validation

- Coordinator has to check and verify below points in term of validation
- Testing and Verification
- Compliance with Standards

Integration Testing

- Validate that the hardware integrates seamlessly with other systems or components as intended
- Perform compatibility tests with software, other hardware, and network systems.

Documentation and Reporting

- Maintain comprehensive documentation of design, development, testing, and validation processes
- Provide detailed reports on test results, issues found, and corrective actions taken.

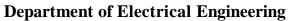
Final Presentation & Exhibition

- 100% Presentation has to be conducted by mentor/guide based on above activity.
- Prototype/Final Software solution is mandatory at the time of final presentation along with report
- Mini project exhibition will be schedule with interdepartmental evaluation.



FACULTY OF ENGINEERING & FACULTY OF MANAGEMENT,

(AnAutonomous Institute)





S. Y. B. Tech. Curriculum (Programme- Electrical Engineering) w. e. f. A.Y. 2024-2025

Course Outcomes (COs): After successful completion of the course, students will be able to:

CO	Statement					
227.1	Understand the basics concepts used in Mini Project.					
227.2	nalyze the reference literature critically and efficiently.					
227.3	Construct the model of the project.					
227.4	Evaluate the performance of the project					
227.5	Write and Present the report of the project.					

Course Articulation Matrix: Mapping of Course Outcomes (COs) with Program Outcomes (POs)

POs/Cos/ PSOs	BTL	1	2	3	4	5	6	7	8	9	10	11	PSO 1	PSO 2
CO1	3	3	2	2	-	2	-	-	2	-	2	2	3	2
CO2	4	2	3	2	3	2	-	2	2	-	-	2	3	3
CO3	6	3	2	3	2	3	2	-	3	-	2	2	2	3
CO4	5	2	3	3	3	2	2	-	2	-	2	2	3	3
CO5	6	-	2	2	2	-	-	2	2	3	2	2	2	3

Useful Link /Web Resources:

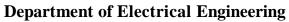
1. Electronicsforu: https://www.electronicsforu.com/electronics-projects/eee-projects-ideas


2. NevonProjects: https://nevonprojects.com/mini-projects-for-ece-eee/

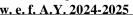


D.Y.PATIL TECHNICALCAMPUSFACULTY OF ENGINEERING & FACULTY OF MANAGEMENT,

(AnAutonomous Institute)









Course Title: - Professional Communication Skills (AEC)						
Course Code:- EE24-228	Semester:-IV					
Teaching Scheme: L-T-P:-2-0-0	Credits: 2					
Evaluation Scheme: -ISE-20 Marks INT-30 Marks	ESE Marks: N.A.					

Prior Knowledge of:	To enable students how to improve communication skills.
---------------------	---

Course Objectives

1.	To teach the four language skills - Listening, Speaking, Reading and Writing; critical
	thinking skills to students.
2.	To enable students comprehend the concept of communication.
3.	To help students cultivate the habit of Reading and develop their critical reading skills.

Course Contents	Duration
Unit-I: Concepts of Communications	
Introduction: Definition and Process of Communication - Forms of Verbal and	
Non-verbal Communication.	
Barriers of Communication: Communication Barriers and Overcoming	06 Hrs
Communication Barriers - Guidelines for Effective Communication.	
Business Writing: Direct and Indirect approaches to Business Writing – Five	
Main Stages of Writing Business Messages. Exercise: Role Play, Square Talk Activity.	
Activity. Unit-II: Written Business Communication	
• External Communication: The Seven C's of Letter writing - Kinds of Business	
Letters - Business	
 Reports and Proposals - Purpose of Business Reports. 	
Internal Communication: Format and Principles of Writing Memos - General	07 Hrs
Warning - Cautions.	
Exercise: Preparation of Reports on different issues.	
Unit-III: Oral Communication	
 Public Speaking: Types of Public Speaking - importance of Public Speaking. 	00 77
Power Point Presentation: Planning the Presentation - Delivering the Presentation	08 Hrs
- Developing & Displaying Visual Aids - Handling Questions from the Audience.	
• Listening: Definition - Types of Listening Skills - Features of a Good Listener -	
Causes and effects of Poor Listening.	
Exercise: Elocution and Extempore	

DY PATIL TECHNICAL CAMPUS TAISANDE

D.Y.PATIL TECHNICALCAMPUS

FACULTY OF ENGINEERING & FACULTY OF MANAGEMENT,

(AnAutonomous Institute)

Department of Electrical Engineering

S. Y. B. Tech. Curriculum (Programme- Electrical Engineering) w. e. f. A.Y. 2024-2025



Unit-IV: Behavioral Techniques & Etiquettes

- Body Language: Facial Expressions Body Posture Gestures Eye Movement -Touch and the use of Personal Space.
- Business Attire and Grooming: Different types of Attire Guidelines for Business Attire.

06 Hrs

- Exercise: Power of Body Language, Charades.
- Etiquettes: Greeting Etiquette Corporate Etiquette Telephone Etiquette E-mail
- Etiquette Meeting Etiquette Netiquette Personal Etiquette Social Etiquette Dining Etiquette.
- Exercise: Introduction and Art of Conversation, Telephonic Activity.

Course Outcomes (COs): After successful completion of the course, students will be able to:

CO	Statement
228.1	Develop Writing skills in preparing business letters, report, memos, and proposals.
228.2	Develop Oratory skills through public speaking.
228.3	Understand importance of professional attire in corporate environment.
228.4	Apply the knowledge on various business etiquette and inculcate the etiquette for corporate
	fit.

Course Articulation Matrix: Mapping of Course Outcomes (COs) with Program Outcomes (POs)

POs/Cos/ PSOs	BTL	1	2	3	4	5	6	7	8	9	10	11	PSO1	PSO2
CO1	6	1	1	1	1	2	1	1	2	3	2	2	1	1
CO2	6	1	1	1	1	1	1	1	2	3	2	2	1	1
CO3	2	1	1	1	1	1	2	2	2	2	2	1	1	1
CO4	3	1	1	1	1	1	3	3	2	3	2	2	1	1

Suggested Learning Resources:

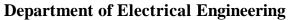
Reference Books:

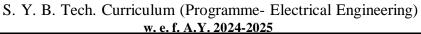
Sr. No	Title	Edition	Author(s)	Publisher	Year
1	Business Communication		Meenakshi Raman and Prakash Singh	Oxford	
2	Basic Business Communication		Lesikar	ТМН	
3	Effective Business Communications		David Irwin	Viva- Thorogood.	



FACULTY OF ENGINEERING & FACULTY OF MANAGEMENT,

(AnAutonomous Institute)







Course Title :- Economics for Engineers (HSSM)					
Course Code:-EE24-229 Semester:- IV					
Teaching Scheme L-T-P:-2 - 0 - 0	Credits: 2				
Evaluation Scheme:-ISE-20 Marks, MSE-N.A.	ESE Marks: 30 Marks				

Prior Knowledge of:	Basic Economic Concepts, Engineering and Economics
	Relationship

Course Description:

This course is to familiarize the prospective engineers with elementary principles of economics. It also deals with acquainting the students with standard concepts and tools that they are likely to find useful in their profession when employed in the firm/industry/corporation in public or private sector. It also seeks to create and awareness about the status of the current economic parameters indicators/ policy debates.

Course Objectives:

1.	To know the economics principles applicable to engineering. •
2.	To Learn the techniques of economic decision making.
3.	To Familiarize the students with basic fundamentals of Indian financial economy

	Course Contents	Duration
Unit- I	Introduction & demand analysis	
•	Principles of economics, how markets work: market forces of supply and demand	06 Hrs
•	Elasticity and its application, Consumer equilibrium	
•	Economics definition, Functions & Scope of Engineering economics, Basic economic problem, Relationship between Science, Engineering, Technology and Economics.	
Unit- I	Theory of production, Cost, Firms	
•	Firms production, cost and revenue behavior resources optimization; Firms' behavior under- competitive markets, monopoly, monopolistic competition and oligopoly.	06 Hrs
Unit- I	II Engineering Economy	
•	Time value of money: Single-Payment and Uniform Series, Nominal and Effective Interest Rates,	06 Hrs
•	Evaluation Methods: Present Worth Analysis, Annual Worth Analysis, Rate of Return Analysis	



FACULTY OF ENGINEERING & FACULTY OF MANAGEMENT,



Department of Electrical Engineering

S. Y. BTech. Curriculum (Programme- Electrical Engineering) w.e.f. 2025-26



Course Contents	Duration
Unit- IV Indian Economy	
Nature and size of Indian Economy	
 Problems- Poverty, Unemployment, Inflation, measures for controlling these problems 	06 Hrs
 Monetary policy- meaning, objectives, tools, fiscal policy-meaning, objectives, tools. 	

Course Outcomes (COs): After successful completion of the course, students will be able to:

CO	Statement
CO 229.1	Apply the concepts of economics and will also learn to use the principles of
	economics in the engineering discipline.
CO 229.2	Develop the insight of students in understanding the consumer and production
	behavior and functioning of market economy.
CO 229.3	Relate the implications of monetary and fiscal policies in Indian economy.

Course Articulation Matrix: Mapping of Course Outcomes (COs) with Program Outcomes (POs)

POs/Cos/ PSOs	BTL	1	2	3	4	5	6	7	8	9	10	11	PSO1	PSO2
CO1	3	3	-	-	-	-	2	-	-	3	-	3	-	2
CO2	6	2	2	-	-	-	3	-	-	-	-	3	-	
CO3	4	2	-	-	-	-	3	-	-	3	-	3	-	2



FACULTY OF ENGINEERING & FACULTY OF MANAGEMENT,

(An Autonomous Institute)

Department of Electrical Engineering

S. Y. BTech. Curriculum (Programme- Electrical Engineering) w.e.f. 2025-26



Suggested Learning Resources:

Text Books:

Sr. No	Title	Edition	Author(s)	Publisher	Year
1	Engineering Economy	-	Leland T. Blank & Anthony J.	McGraw Hill	2020
			Tarquin		
2	Intermediate Microeconomics,	10 th	Hal R. Varian	W. W. Norton and Company	2019
3	Indian Economy	-	Ruder Dutt and Sundaram,	S.chand	-

Reference Books:-

Sr. No	Title	Edition	Author(s)	Publisher	Year
1	Principles of Microeconomics	9 th	N.Gregory Mankiw	Cengage Learning	2020
2	Engineering Economy	17	WG Sulliman, EM Wicks and CP Koelling	Pearson	2018
3	Fundamentals of Engineering Economics	4 th	Chan S Park,	Pearson	2018

Useful Link /Web Resources:

- 1. www.managementstudyguide.com:
- 2. www.tutorialspoint.com



FACULTY OF ENGINEERING & FACULTY OF MANAGEMENT,

(An Autonomous Institute)

Department of Electrical Engineering

S. Y. BTech. Curriculum (Programme- Electrical Engineering) w.e.f. 2025-26



Course Title: Environmental Studies (VEC)				
Course Code: EE24-230	Semester: IV			
Teaching Scheme: L-T-P: 2-0-0	Credits: 2			
Evaluation Scheme:- ISE-20 Marks, INT-30 Marks	ESE Marks: N.A			

Prior	This course is imparting fundamental knowledge and awareness of	į
Knowledge of:	Environmental Studies among students and importance of conservation of	:
	environment.	

Course Objectives:

1.	Study scope and importance of natural resources, ecosystems, biodiversity for creating
	awareness and their conservation in multiple disciplines.
2.	Learn various types of pollution, their impacts and control measures for minimizing
۷.	pollution and sustainable development.
2	Understand social issues related to the environment, environmental ethics and human
3	rights towards the environment.
4.	Study various laws and regulations related to environment and its applicability in society
	and industries.

Course Contents	Duration
 UNIT I: Nature of Environmental Studies: Definition, scope and importance. Multidisciplinary nature of environmental studies. Need for public awareness. 	02 Hrs
 UNIT II: Natural Resources and Associated Problems Forest resources: Use and over-exploitation, deforestation, dams and their effects on forests and tribal people. Water resources: Use and over-utilization of surface and ground water, floods, drought, conflicts over water, dam's benefits and problems. Mineral resources: Usage and exploitation. Environmental effects of extracting and using mineral resources. Food resources: World food problem, changes caused by effect of modern agriculture, fertilizer-pesticide problems. Energy resources: Growing energy needs, renewable and nonrenewable energy resources, use of alternate energy sources. Solar energy, Biomass energy, Nuclear energy. Land resources: Solar energy, Biomass energy, Nuclear energy, Land as a resource, land degradation, man induced landslides, soil erosion and desertification. 	05Hrs



FACULTY OF ENGINEERING & FACULTY OF MANAGEMENT,

(An Autonomous Institute)

Department of Electrical Engineering

S. Y. BTech. Curriculum (Programme- Electrical Engineering) w.e.f. 2025-26



UNIT III: Ecosystems	
 Concept of an ecosystem. Structure and function of an ecosystem. Producers, consumers and decomposers. Energy flow in the ecosystem. Types, characteristics features, structure and function of any one of the following ecosystem:- a) Forest ecosystem, b) Grassland ecosystem c) Desert ecosystem d) Aquatic ecosystems (ponds, streams, lakes, rivers, oceans, Estuaries). 	05 Hrs
UNIT IV: Introduction and Value of biodiversity	
• Definition, types of biodiversity, consumptive use, productive use, social, ethical, aesthetic and option values.	
 India as a mega diversity nation. 	05 Hrs
 Ghats as a biodiversity region. Hot-spot of biodiversity. Threats to biodiversity. 	03 IIIs
 Conservation of biodiversity: In-situ and Ex-situ conservation of biodiversity. 	
UNIT V: Environmental Pollution & Social Issues	
 Definition: Causes, effects and control measures of: Air pollution, Water pollution, soil pollution, Marine pollution, Noise pollution, Thermal pollution, nuclear hazards 	
 Role of an individual in prevention of pollution) 	
 Disaster management: floods, earthquake, cyclone, tsunami and landslides. Urban problems related to energy Water conservation, rain water harvesting, watershed management, Resettlement and rehabilitation of people; its problems and concerns. 	08 Hrs
 Environmental ethics: Issue and possible solutions. Global warming, acid rain, ozone layer depletion, nuclear accidents and holocaust. Wasteland reclamation. 	
UNIT VI: : Environmental Protection	
• Environmental Protection Act.	
 Air (Prevention and Control of Pollution) Act. 	0.5
 Water (Prevention and control of Pollution) Act. 	05 Hrs
Wildlife Protection Act.	
Forest Conservation Act.	
 Population Growth and Human Health, Human Rights.]



FACULTY OF ENGINEERING & FACULTY OF MANAGEMENT,

(An Autonomous Institute)

Department of Electrical Engineering

S. Y. BTech. Curriculum (Programme- Electrical Engineering) w.e.f. 2025-26



Course Outcomes (COs): After successful completion of the course, students will be able to:

СО	Statements
VECL202.1	Summarize natural resources, importance of ecosystem and conservation of biodiversity with respect to multiple disciplines
VECL202.2	Explain causes, effects, solutions for various pollution problems and its minimization strategies.
VECL202.3	Interpret environmental ethics and their implementation for betterment of environment and human life.
VECL202.4	Outline the requirements of laws and regulations for environmental conservation and applicability of legislations in society and industries.

Course Articulation Matrix: Mapping of Course Outcomes (COs) with Program Outcomes (POs)

Course rivided with the state of the state o														
POs COs	BTL	1	2	3	4	5	6	7	8	9	10	11	PSO-1	PSO-2
CO1	2	2	1	-	-	-	2	3	-	-	-	-	2	-
CO2	2	3	2	2	-	-	2	3	-	-	-	1	3	2
соз	2	1	1	-	-	-	3	3	3	-	2	-	2	1
CO4	2	2	2	-	-	-	3	3	2	-	2	1	2	2

Text Books:

1. Environmental Studies by Dr. P.D.Raut (Shivaji University, Kolhapur)

Reference Books:

- 1. Miller T.G. Jr., Environmental Science. Wadsworth Publications Co.(TB).
- 2. Odum, E.P.1971, Fundamentals of Ecology, W.B. Saunders Co. USA,574p
- 3. Trivedi R.K. Handbook of Environmental Laws, Rules, Guidelines, Compliances and Standards, vol. I and II, Environmental Media (R)



FACULTY OF ENGINEERING & FACULTY OF MANAGEMENT,

(An Autonomous Institute)

Department of Electrical Engineering
S. Y. BTech. Curriculum (Programme- Electrical Engineering) w.e.f. 2025-26



Course Title: Finishing School Training –IV (MC)							
Course Code: EE24-231 Semester: IV							
Teaching Scheme: L-T-P: 3-0-0	Credits: AUDIT						
Evaluation Scheme: GRADE	ESE Marks: GRADE						

Prior	English language, Basic Speaking Skills
Knowledge of:	

Course Objectives:

1	To improve verbal aptitude, reading comprehension, and advanced grammar for effective communication.
2	To prepare students for group discussions by teaching the structure, importance, and strategies to excel.
3	To develop interview skills through resume building, mock interviews, and personalized feedback.
4	To assess students' readiness through mock tests and assessments.
5	To provide revision and doubt-clearing sessions for reinforcing key concepts.

Course Contents						
UNIT I: Verbal Training	10 Hrs					
Vocabulary, Critical Reasoning, Reading & Comprehension, Grammar	10 1115					
 UNIT II: Group Discussions & Personal Interviews (GDPI) A. Group Discussions: JAM sessions, Importance & Structure of GD, Strategies to excel in GD, Regular practice sessions of speaking skills with feedback. B. Personal Interviews: Life Skills, Resume Building, Run through the interview preparation tips, Feedback with practice sessions on life skills. 	14 Hrs					
 UNIT III: Revision A. Mock Tests & Assessments: Practice tests for Aptitude and Verbal. B. Review Sessions: Doubt Clearing Sessions, recap of key concepts. 	8 Hrs					



FACULTY OF ENGINEERING & FACULTY OF MANAGEMENT,



Department of Electrical Engineering

S. Y. BTech. Curriculum (Programme- Electrical Engineering) w.e.f. 2025-26



Course Outcomes (COs): Upon successful completion of this course, students will be able to:

CO	Statements
231.1	Demonstrate strong verbal aptitude by effectively using advanced vocabulary, comprehension skills, and critical reasoning.
231.2	Participate confidently in group discussions by applying structured techniques and strategies.
231.3	Build a strong resume and perform well in personal interviews with professional preparation techniques.
231.4	Successfully attempt mock tests and assessments to gauge their readiness for competitive exams and placements.
231.5	Clarify doubts and reinforce learning through review sessions and concept recaps.

Course Articulation Matrix: Mapping of Course Outcomes (COs) with Program Outcomes (POs)

POs	BTL	1	2	3	4	5	6	7	8	9	10	11	PSOs 1	PSOs 2
CO1	2	-	-	-	ı	ı	-	-	3	2	3	ı	ı	ı
CO2	2	-	-	-	ı	ı	-	-	2	3	3	-	1	ı
CO3	2	-	-	-	1	1	-	-	3	-	1	-	ı	-
CO4	2	-	-	-	-	-	-	-	3	-	-	-	-	-
CO5	2	-	-	-	-	-	-	-	3	-	-	-	-	-

Useful Link /Web Resources:

www.campuscredentials.com www.prepcrazy.com